

HAND TOOLS



# WE GENERATE EXCITEMENT.

Since the foundation of the company in 1890 until today the goal has remained the same: the highest quality in products and services. Nevertheless, the circumstances, tasks and challenges have changed, of course. By focussing on our core areas of expertise, we have long set new standards for innovative clamping technology - driven by our own development, the greatest possible flexibility and passion for individual solutions.

All this is only possible with committed and contented employees. Respectful interaction with others, personal development and measures for the wellbeing of each individual are therefore values that matter to us.



Company Management: Wolfgang Balle, Johannes Maier (CEO), Jürgen Förster

#### **OUR COMPANY HISTORY**

- 1890 Company founded as a lock manufacturer by Andreas Maier.
- 1920 Product range extended to include spanners.
- 1928 Production line assembly of FELLBACH LOCKS.
- 1951 Introduces clamping elements and diversifies into workpiece and tool clamping technology.
- 1965 Toggle clamps extend the AMF product range, AMF catalogues are now printed in ten languages.
- 1975 Further specialisation into hydraulic clamping technology.
- 1982 Clamping and fixture systems round off AMF's clamping expertise.
- 1996 AMF team organisation in all sectors of the business, Quality management with certification to ISO 9001.
- 2001 AMF Service Guarantee for all products.
- 2004 Introduction of the ZPS zero-point clamping system.
- 2007 The magnetic clamping technology extends the AMF product range.
- 2009 Development and marketing of AMF Vacuum clamping technology.
- 2012 LOW-COST AUTOMATION gripping, clamping, marking and cleaning.
- 2014 AMF presents the most extensive product range of automation solution in zero-point clamping technology.
- 2017 Wireless sensoring systems extend the expertise into Industry 4.0 and blends seamlessly into the AMF product range.

#### PLEDGES THAT COUNT IN EVERYDAY LIFE

For this reason, we have a few principles that we follow by conviction and which always apply.

# INDIVIDUAL DEVELOPMENT

Even if the product you need does not even exist yet, we will find the right solution with you: from special designs to new developments, everything is possible.

# WARRANTY

If, despite our high quality standard, there is a complaint, this is dealt with quickly and unbureaucratically, even beyond the warranty period.

# **HIGHEST QUALITY STANDARDS**

Careful manufacturing based on tradition since 1890, and naturally with a modern quality management system according to ISO 9001 for many years.

# **SHORT DELIVERY TIME**

With over 5,000 articles in our warehouse, you can expect your order to be dispatched on the same day.

# **COMPETENT SERVICE FROM EXPERTS**

Your local retail partner or the specialists in our team will find the right solution for every task.

#### **MADE IN GERMANY**

Our entire product range is developed and manufactured exclusively by our employees in Germany.







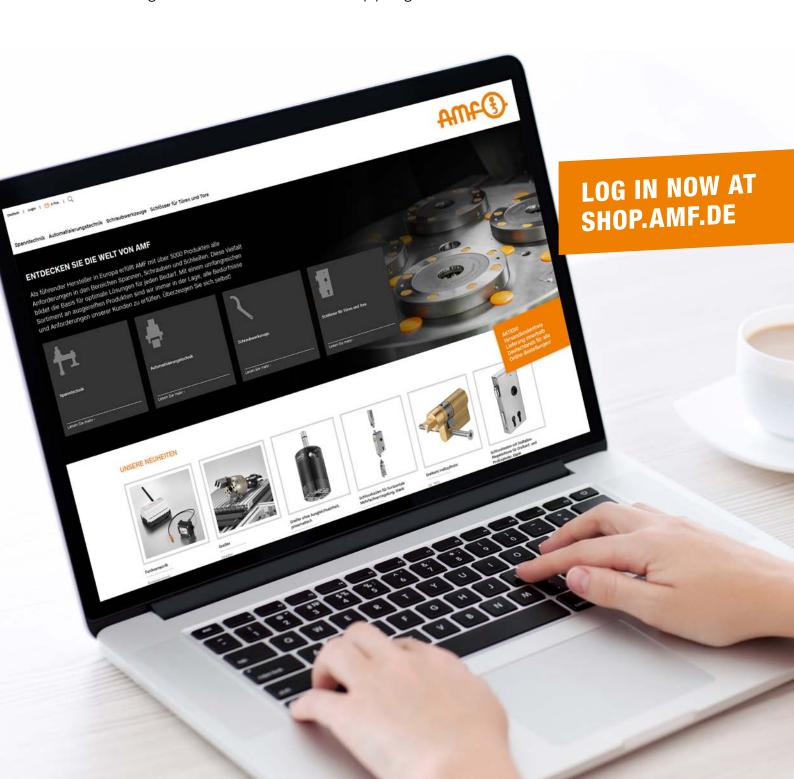






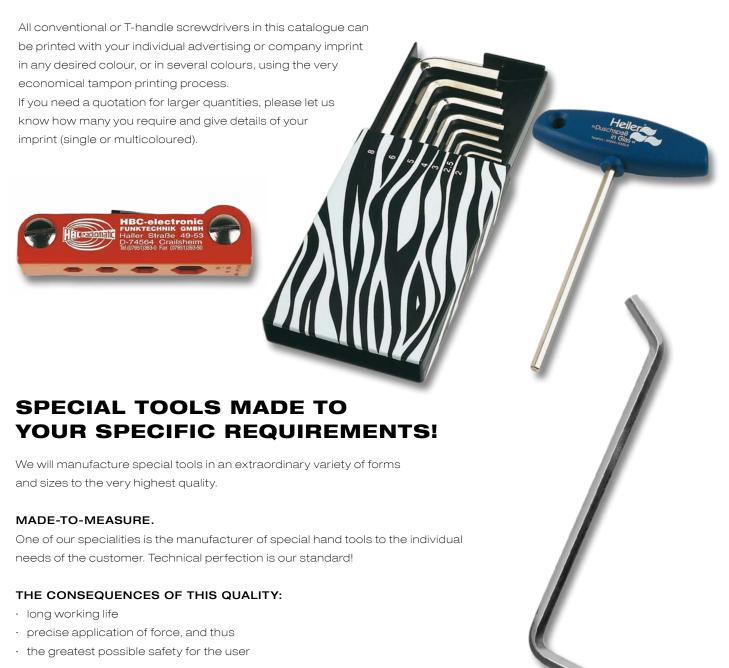
# **CONVENIENT ORDERING - IN OUR ONLINE SHOP**

- + Over 6000 products can be ordered online
- + Order tracking online
- + Easy download of CAD data
- + Online inquiry of availability
- + Management of different shopping carts





# YOU NEED AN ADVERTISING OR COMPANY IMPRINT? NO PROBLEM!



The latest production methods in our own works. If you need it, we can make it!

More starting on page 68!





# 1 > QUALITY FROM AMF

There are very good reasons why a discriminating user should choose the best quality screwdriving tools:

- > rigorous quality control ensures uniform standards
- > seen as a whole, more economical, because the unproductive time spent while tools are issued is reduced to the essential minimum
- > in sizes up to ca. 6 A/F, the torque that can be applied by hand may be higher than the test torque that is specified in the relevant standard, with the result that:
  - the wrench deforms, but only breaks under very unfavourable conditions, a modest, but valuable contribution is made to safety in the workplace;
- > the true value of quality tools can only be seen in real, practical use

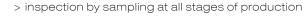
# 2 > MATERIAL

Highly alloyed chrome-vanadium steel

> tested steel sections in verifiably uniform quality from trusted suppliers ensure low wear for a long working-life.

# 3 > MANUFACTURE

- > end faces machined
- > end face up to 10 mm jaw opening chamfered process-sure



# 4 > EXECUTION

Hardness to DIN standards

> the values of minimum torque specified for tightening





# AN ATTRACTIVE, PRACTICAL AND HANDY ADVERTISING MEDIUM!

In your contacts with customers, there will frequently be occasions when a token of appreciation is helpful.

The SCHRAUB-boy is a sure way of achieving customer awareness. It is not only attractive, practical and handy, but also of outstanding quality. The body can be supplied in other RAL colours.

All SCHRAUB-boys can be supplied, in quantities of 100 or more, printed with your company or advertising imprint (in one or more colours) applied by the tampon printing process, just as you require.

Give your business partners a SCHRAUB-boy Real quality as an advertising medium will bring you recognition and long-term success.







# **SCHRAUB-boy** (metric)

#### No. 906F

# **Biketool Color**

10-part multifunction tool in a practical pocket format, packed in a handy protective sleeve.

The professional tool, especially for your bicycle tour and much more, with  ${\bf Torx\,T25.}$ 

Blades: CHROME VANADIUM hardened and **colour-anodised**. Housing: black aluminium with AMF logo.

Fits in every trouser pocket, backpack, bicycle bag...

Order	LxWxH	Weight
no.		[9]
44008	88 x 45 x 15	135

# Design:

7 hexagon keys: SW 2 - 2.5 - 3 - 4 - 5 - 6 and 8 mm 2 screwdrivers: + PH2 / -1 x 5



with TORX T25

# No. 910

# **SCHRAUB-boy** (metric)

Blades: CHROM VANADIUM, hardened and **nickel-plated**. Body: powder-coated steel.



Order no.	Size	LxWxH	Weight [g]
44875	M6	95 x 28 x 25	180
44800	M8	95 x 28 x 25	180

# **Application:**

The SCHRAUB-boy is a super-practical mini-workshop in pocket-knife format. A really useful addition to professional and d-i-y toolkits. A single tool that fits in the palm of your hand and can perform up to 14 functions. Hexagon, TORX or Philips screw are no problem. And when refreshment is called for, there is even a bottle opener.

# **Dimensions:**

Order no.	ISO 2936	DIN ISO 8764	sim. DIN5264	DIN 659
44875	2, 2.5, 3, 4, 5 mm	1 + 2	0.5x3.5, 1x7 mm	7, 8, 10, 13 mm
44800	1.5, 2, 2.5, 3, 4, 5, 6 mm	1	1x7 mm	7, 8, 10, 13 mm

# No. 906M

# **Biketool**

16-piece multi-purpose tool in pocket format. A professional tool specially for the cyclist, for rapid repair after any breakdown. Tools: hardened and **blued**.

Case: two-component body.

Order	LxWxH	Weight
no.		[9]
45666	90 x 50 x 32	260

# Design:

7 Hexagon keys:

2 - 2.5 - 3 - 4 - 5 - 6 and 8 mm A/F

2 Screwdrivers: + PH2 / -1 x 5

3 Socket spanners: 8 - 9 - 10 mm

3 Open-ended spanners: 8 -10 -15 mm

1 Spoke key: 14 G.







No. 909EG7, page 28





# THE ADVANTAGES OF THE 2-COMPONENT HANDLES:

- > new, ergonomic 2-component handle
- > grip shape optimised for comfortable use
- > easy tightening when applying full torque
- > high-quality, impact-resistant, cadmium-free plastic.

# No. 906QE

# Hexagon key (metric) with ergonomic 2-component T-grip

Blade: CHROME VANADIUM, hardened and **nickel-plated**. Grip: impact-resistant plastic (cadmium-free), black/red.



T	В
	SW
Ш	Ш <b>∀ ∀</b>

	1						
Order	SW	SW	L1	В	L	Т	Weight
no.	[mm]	[inch]					[g]
49007	2,0	5/64	100	80	125	15,5	18
49015	2,5	-	100	80	125	15,5	24
49031	2,5	-	200	80	225	15,5	30
49049	3	-	100	80	125	15,5	24
49056	3	-	150	80	175	15,5	30
49072	3	-	350**	100	381	19,5	117
49098	4	5/32	150	80	175	15,5	36
49114	4	5/32	300	80	325	15,5	50
49122	4	5/32	350**	100	381	19,5	117
49148	5	-	150	100	181	19,5	60
49163	5	-	350	100	381	19,5	100
49171	5	-	450**	100	488	19,5	240
49205	6	-	200	100	231	19,5	84
49213	6	-	350	100	381	19,5	130
49247	8	5/16	200	100	231	19,5	125
49254	8	5/16	350	100	381	19,5	200
49262	10	-	100	100	138	19,5	165
49288	10	-	350	100	388	19,5	350

<sup>\*\*</sup> With reinforced blade

# Advantage:

Hexagon keys with new ergonomic 2-component T-grip set apart by:

- grip shape optimised for comfortable use
- easy tightening when applying full torque
- hang-up hole for a tidy workplace.

# On request:

Advertising or company imprint?

These conventional or T-grip keys are particularly suitable for printing with your individual advertising or company logo using the tampon printing process.





# No. 906QE-WM7

# Workshop stand (metric)

with 2-component T-grip hexagon keys no. 906QE, metric,

7-piece set.
Blades: CHROME VANADIUM, hardened and **nickel-plated**. Grip: impact-resistant plastic (cadmium-free), black/red. Stand: single-grade, impact-resistant plastic with clips for connecting further workshop stands.

Order	Contents: A/F x blade length L1	Weight
no.		[g]
49577	2x100, 2,5x100, 3x150, 4x150, 5x150, 6x200, 8x200	650





No. 906-WM9, page 13



No. 911LG-WM9, page 27



page 38



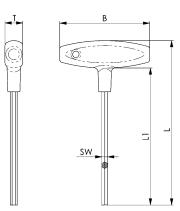


#### No. 906Q

# Hexagon keys (metric) with T-grip

Key: CHROM VANADIUM, hardened and **nickel-plated**. Grip: impact-resistand plastic (cadmium-free), red.





Order	SW	sw	L1	В	L	Т	Weight
no.	[mm]	[inch]					[g]
42242	2	5/64	100	80	125	16	18
42259	2,5	-	100	80	125	16	24
44958	3	-	100	80	125	16	24
44966	3	-	150	80	175	16	30
44974	3	-	200	80	225	16	40
44982	4	5/32	100	80	125	16	31
44990	4	5/32	150	80	175	16	36
45005	4	5/32	200	80	225	16	41
45013	5	-	100	100	131	20	51
42218	5	-	150	100	181	20	60
45021	5	-	200	100	231	20	68
45039	6	-	100	100	131	20	58
45047	6	-	150	100	181	20	77
45054	6	-	200	100	231	20	84
45062	8	5/16	100	100	131	20	85
45070	8	5/16	150	100	181	20	105
42234	8	5/16	200	100	231	20	125
45096	10	-	200	120	238	20	223
45112	12	-	200	120	238	20	307

# Advantage:

Hexagon keys with ergonomic T-grip with:

- shape of grip optimised for comfortable use
- permits sensitive tightening with full torque
- hole for hanging uo, for a tidy workplace.

# On request:

Advertising or company imprint?

These conventional or T-handle screwdrivers are specially suitable for printing with your individual advertising or company imprint using the economical tampon printing process.



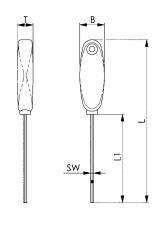
# No. 906

# Hexagon keys (metric) with screwdriver handle

Blade: CHROME VANADIUM, hardened and **nickel-plated**. Grip: impact-resistant plastic (cadmium-free), red.



Order	SW	L1	В	L	Т	Weight
no.	[mm]					[g]
42200	1,5	90	25	166	16	18
42168	2,0	90	25	166	16	21
42184	2,5	90	25	166	16	24
42192	3,0	90	25	166	16	26







#### No. 906-WM7

# Workshop stand (metric)

with no. 906 screwdriver-handle keys, and no. 906Q T-grip keys (metric), 7-piece set.

Blades: CHROME-VANADIUM, hardened and nickel-plated. Grips: impact-resistant plastic (cadmium-free), red. Stand: single-grade, impact-resistant plastic with clips for connecting further workshop stands.

Order	Contents: A/F x blade length L1	Weight
no.		[g]
42283	906-2x90, 2,5x90, 3x90; 906Q-4x150, 5x150, 6x200, 8x200	1030



#### Recommendations





No. 911LG-H100F, page 24

No. 911L-BM8D, page 18

# No. 906Q-WM7

# Workshop stand (metric)

with T-grip hexagon keys no.906Q, metric, 7-piece set. Blades: CHROME VANADIUM, hardened and nickel-plated. Grip: impact-resistant plastic (cadmium-free), red. Stand: single-grade, impact-resistant plastic with clips for connecting further workshop stands.

Order	Contents: A/F x blade length L1	Weight
no.		[g]
42606	2x100, 2,5x100, 3x150, 4x150, 5x150, 6x150, 8x150	575



# Recommendations



No. 907Q-WT7, page 38

# No. 906-WM9

# Workshop stand (metric)

with no. 906 screwdriver-handle keys and no. 906Q T-grip keys (metric), 9-piece set.

Blades: CHROME-VANADIUM, hardened and nickel-plated. Grips: impact-resistant plastic (cadmium-free), red. Stand: single-grade, impact-resistant plastic with clips for connecting further workshop stands.

Order	Contents: A/F x blade length L1	Weight
no.		[g]
42291	906-1,5x, 2x, 2,5x, 3x90; 906Q-4x, 5x150, 6x, 8x, 10x200	860



# Recommendations



No. 906QE-WM7, No. 911LG-WM9, page 11



page 27

Subject to technical alterations.



# APPLICATION OF OUR HEXAGON KEYS TO ISO 2936, DIN 6911 AND BALLENDED KEYS.

The table shows the across-flats sizes of keys for thread sizes (M) and types of screw.

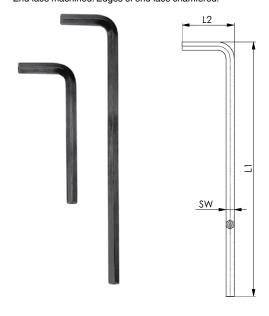
-		ACCOUNT OF STREET	A STATE OF THE PARTY OF THE PAR				Market Street,		
М	SW	Test	torque	Hard-		Soc	ket screw	standards	•
	mm	Hexagon Nm	Ball-ended Nm	ness HRC	ISO 4762 [DIN 912]	DIN 6912	DIN 7984	ISO 10642 [DIN 7991]	ISO 4026-4029 [DIN 913-916]
	0,7	0,08	-		-	-	-	-	M1,4 M1,6 (M1,8)
	0,9 1,3	0,18 0,53	- -		- (M1,4)	= =	= -	- -	M2 M2,5
	1,5 2,0 2,5	0,82 1,90 3,80	0,40 0,98 1,60	52-55	M1,6 M2 M2,5 M3	- - -	- M3 M4	- M3 M4	M3 M4 M5
	3 4 5	6,60 16 30	2,90 6,40 12		M4 M5 M6	M4 M5 M6	M5 M6 M8	M5 M6 M8	M6 M8 M10
	6 7 8	52 80 120	21 - 50		M8 - M10	M8 - M10	- M10 M12	M10 - M12	M12 (M14) - M16
	10 12 14	220 370 590	92 250 -	48-52	M12 M14 M16 M18	M12 M14 M16 M18	M14 M16 M18 M20 M22	M14 M16 (M18) M20 (M22 M24)	(M18) M20 (M22) M24
	17 19 22 24	980 1360 2110 2750	- - -	45 - 50	M20 (M22) M24 (M27) M30 M33	M20 M22 M24 M27 M30 M33	M24 - - -	- - -	- - - -
	27 32 36	3910 4000 4000	- - -		M36 M42 M48	M36 - -	- - -	- - -	- - -

( ) not ISO standard thread

# ISO 2936C

# Hexagon keys (metric)

CHROM VANADIUM, hardened and **blued**. End face machined. Edges of end face chamfered.



Order	SW	L1 x L2	Weight
no.	[mm]	[mm]	[9]
42572	0,7	33 x 7	0,14
42580	0,9	33 x 11	0,2
43067	1,3	41 x 13	0,7
42358	1,5	46,5 x 15,5	0,9
42366	2,0	52,0 x 18,0	1,8
42374	2,5	58,5 x 20,5	3,0
42382	3	66 x 23	5,0
42390	4	74 x 29	10
42408	5	85 x 33	18
42416	6	96 x 38	30
42424	7	102 x 41	43
42432	8	108 x 44	59
42440	9	114 x 47	79
42457	10	122 x 50	103
42465	11	129 x 53	131
42473	12	137 x 57	160
42481	14	154 x 70	260
42499	17	177 x 80	430
42507	19	199 x 89	617
42515	22	222 x 102	920
42523	24	248 x 114	1238
42531	27	277 x 127	1740
42549	30	315 x 142	2410
42556	32	347 x 157	3080
42564	36	391 x 176	4370

The 1.3 A/F key is in fact 1.27 mm, which is precisely 0.05".

# **ISO 2936LC**

# Hexagon keys (mm), extra long version

CHROM VANADIUM, hardened and **blued**. End face machined. Edges of end face chamfered.

Order	SW	L1 x L2	Weight
no.	[mm]	[mm]	[g]
43703	1,5	91,5 x 15,5	1,5
43711	2,0	102,0 x 18,0	3,0
43729	2,5	114,5 x 20,5	5,5
43737	3	129 x 23	9,0
43745	4	144 x 29	18
43752	5	165 x 33	32
43760	6	186 x 38	52
43786	8	208 x 44	100
43794	10	234 x 50	177
43802	12	262 x 57	287
43810	14	294 x 70	440

# On request:

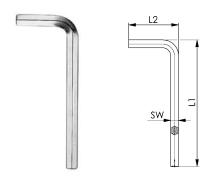
Other lengths and executions on request.



#### **ISO 2936D**

# Hexagon keys (metric)

CHROM VANADIUM, hardened and **nickel-plated**. End face machined. Edges of end face chamfered.



Order	SW	SW	L1 x L2	Weight
no.	[mm]	[inch]	[mm]	[g]
43299	1,3	0,05	41 x 13	0,7
42630	1,5	-	46,5 x 15,5	0,9
42648	2,0	5/64*	52,0 x 18,0	1,8
42655	2,5	-	58,5 x 20,5	3,0
42663	3,0	-	66 x 23	5,0
42671	4,0	5/32*	74 x 29	10
42689	5,0	-	85 x 33	18
42697	6,0	-	96 x 38	30
42705	7,0	9/32*	102 x 41	43
42713	8,0	5/16*	108 x 44	59
42721	9,0	-	114 x 47	79
42739	10,0	-	122 x 50	103
42747	11,0	7/16*	129 x 53	131
42754	12,0	-	137 x 57	160
42762	14,0	-	154 x 70	260
42770	17,0	-	177 x 80	430
42788	19,0	3/4*	199 x 89	617
42796	22,0	7/8*	222 x 102	920

The 1.3 A/F key is in fact 1.27 mm, which is precisely 0.05".

Keys marked \* correspond to the metric size. Above 5/32" A/F they are marked with both sizes.

# On request:

Other lengths and executions on request.

#### Recommendations



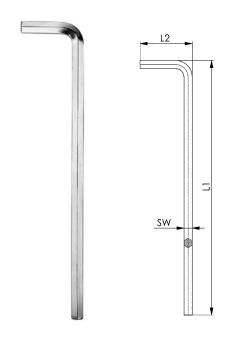


DIN 6911D, page 21

# **ISO 2936LD**

# Hexagon keys (mm), extra long version

CHROM VANADIUM, hardened and **nickel-plated**. End face machined. Edges of end face chamfered.



Order	SW	SW	L1 x L2	Weight
no.	[mm]	[inch]	[mm]	[g]
42614	1,5	-	91,5 x 15,5	1,5
42895	2,0	5/64*	102,0 x 18,0	3,0
42903	2,5	-	114,5 x 20,5	5,5
42911	3,0	-	129 x 23	9,0
42937	4,0	5/32*	144 x 29	18
42945	5,0	-	165 x 33	32
42952	6,0	-	186 x 38	52
43596	7,0	9/32*	197 x 41	74
42960	8,0	5/16*	208 x 44	100
42978	10,0	-	234 x 50	177
42986	12,0	-	262 x 57	287
42994	14,0	-	294 x 70	440
43000	17,0	-	337 x 80	750
43018	19,0	3/4*	379 x 89	1100

Keys marked  $^{\star}$  correspond to the metric size. Above 5/32" A/F they are marked with both sizes.

# On request:

Other lengths and executions on request.



page 20

Subject to technical alterations.

page 22



# No. 911-WM9

# Workshop stand (metric)

with metric hexagon keys ISO 2936, 9-piece set.
Key: CHROM VANADIUM, hardened and nickel-plated.
End face machined. Edges of end face chamfered.
Stand: single-grade, impact-resistant plastic with clips for connecting further workshop stands.

Order	Contents: A/F	Weight
no.		[g]
44065	2.5, 3, 4, 5, 6, 8, 10, 12, 14 mm	840



# Recommendations



No. 911-HM9D, page 20



No. 911TM, page 18

# No. 911L-WM9

# Workshop stand (metric)

with metric hexagon keys ISO 2936L,  $\ensuremath{\mathbf{extra~long}}$  (mm), 9-piece set.

Key: CHROME VANADIUM, hardened and **nickel-plated**. End face machined. Edges of end face chamfered. Stands: single-grade, impact-resistant **plastic**, with clips for connecting further workshop stands.

Order no.	Contents: A/F	Weight
		[9]
44099	2.5, 3, 4, 5, 6, 8, 10, 12, 14 mm	1310





No. 911LG-WM9, page 27



No. 911L-HM9D, page 20



No. 911LG-HM9F, page 23



# No. 911BM7D

# Key box (metric)

with metric hexagon keys ISO 2936, 7-piece set.
Keys: CHROME VANADIUM, hardened and **nickel-plated**.
End face machined. Edges of end face chamfered.
Box: impact-resistant **plastic** with self-service rack slot.

Order no.	Contents: A/F	LxWxH	Weight
			[g]
44826	2, 2.5, 3, 4, 5, 6, 8 mm	133 x 72 x 14	175







No. 6911 BM7, page 21



No. 911G-BM10, page 30

# No. 911BM10D

# Key box (metric)

with metric hexagon keys ISO 2936, 8-piece set.
Keys: CHROME VANADIUM, hardened and **nickel-plated**.
End face machined. Edges of end face chamfered.
Box: from impact-resistant **plastic** with self-service rack slot.

Order	Contents: A/F	LxWxH	Weight
no.			[9]
46037	2, 2.5, 3, 4, 5, 6, 8, 10 mm	177 x 88 x 17	320



Recommendations



No. 911-HM9D, page 20



No. 911BZ7, page 34




# No. 911L-BM8D

# Key box (metric)

with metric hexagon keys ISO 2936L, extra long (mm), 8-piece

 $\label{thm:change} \textit{Key: CHROME VANADIUM}, \textit{hardened and } \textbf{nickel-plated}.$ End face machined. Edges of end face chamfered. Box: impact-resistant **plastic**, red, with self-service rack slot.

Order	Contents: A/F	LxWxH	Weight
no.			[g]
46003	2, 2.5, 3, 4, 5, 6, 8, 10 mm	265 x 88 x 17	535



# Recommendations



page 20



# No. 911TM

# Key wallet (metric)

with metric hexagon keys ISO 2936, 6, 8 and 10-piece set. Keys: CHROME VANADIUM, hardened and nickel-plated. End faces machined. Edges of end face chamfered. Plastic wallet with slot for self-service rack and reusable closure.

Order	Size	Contents: A/F	Weight
no.			[g]
43851	6	2, 2.5, 3, 4, 5, 6 mm	75
43869	8	2, 2.5, 3, 4, 5, 6, 8, 10 mm	235
43877	10	2, 2.5, 3, 4, 5, 6, 8, 10,12,14 mm	660





No. 911BM10D, page 17



No. 911-HM9D, page 20



# No. 911-HM9C

# Key holder (metric)

With hexagon screwdriver ISO 2936 (mm), 9-piece set. Key: CHROME VANADIUM, hardened and **tempered in black** oxide finish.

End faces machined. End faces chamfered. Holder: with self-service mounting bracket.

Order	Contents: A/F	Weight
no.		[g]
89425	1.5, 2, 2.5, 3, 4, 5, 6, 8, 10 mm	245



# **Dimensions:**

Order	sw	L1 x L2	
no.	[mm]	[mm]	
89425	1,5	46,5 x 15,5	
	2,0	52,0 x 18,0	
	2,5	58,5 x 20,5	
	3,0	66,0 x 23,0	
	4,0	74,0 x 29,0	
	5,0	85,0 x 33,0	
	6,0	96,0 x 38,0	
	8,0	108,0 x 44,0	
	10,0	122,0 x 50,0	

# Recommendations





No. 918-HT8C, page 40

# No. 911L-HM9C

# Key holder (metric)

With hexagon screwdriver ISO 2936L, **extra long** (mm), 9-piece set.

Key: CHROME VANADIUM, hardened and tempered in black oxide finish.

End faces machined. End faces chamfered. Holder: with self-service mounting bracket.

Order	Contents: A/F	Weight
no.		[g]
89433	1.5, 2, 2.5, 3, 4, 5, 6, 8, 10 mm	415



# **Dimensions:**

Order	sw	L1 x L2
no.	[mm]	[mm]
89433	1,5	91,5 x 15,5
	2,0	102,0 x 18,0
	2,5	114,5 x 20,5
	3,0	129,0 x 23,0
	4,0	144,0 x 29,0
	5,0	165,0 x 33,0
	6,0	186,0 x 38,0
	8,0	208,0 x 44,0
	10,0	234,0 x 50,0





No. 911L-HZ 9D, page 33



# No. 911-HM9D

# Key holder (metric)

with metric hexagon keys ISO 2936, 9-piece set. Keys: CHROME VANADIUM, hardened and nickel-plated. End face machined. Edges of end face chamfered. Holder: with slot for self-service rack.

Order	Contents: A/F	Weight
no.		[g]
46789	1.5, 2, 2.5, 3, 4, 5, 6, 8, 10 mm	245







No. 911BM10D, page 17

# No. 911L-HM9D

# Key holder (metric)

with metric hexagon keys ISO 2936L, extra long (mm), 9-piece set.

Key: CHROME VANADIUM, hardened and nickel-plated. End face machined. Edges of end face chamfered. Holder: with self-service rack slot.



Order	Contents: A/F	Weight
no.		[g]
46797	1.5, 2, 2.5, 3, 4, 5, 6, 8, 10 mm	415



No. 911LG-HM9D, page 26



No. 911L-BM8D, page 18





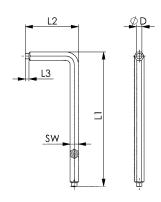
# **DIN 6911D**

# Hexagon key (metric) with pilot

for screws with hexagon socket DIN 6912. CHROME VANADIUM, hardened and **nickel-plated**.

Order	SW	L1 x L2	D	L3	Weight
no.	[mm]	[mm]	[mm]	[mm]	[g]
45377	3	66 x 23	1,9	1,2	5
45385	4	74 x 29	2,4	1,3	10
45393	5	85 x 33	2,9	1,6	18
45401	6	96 x 38	3,9	2,6	30
45419	8	108 x 44	4,9	2,8	59
45427	10	122 x 50	5,9	3,2	103
45435	12	137 x 57	6,9	3,5	160
45443	14	154 x 70	7,9	3,6	260
45450	17	177 x 80	9,9	4,5	430





# ISO 2936D, page 15

No. 908, page 35

# No. 6911 BM7

# Key box (metric)

with metric hexagon keys DIN 6911 with pilot for DIN 6912 screws, 7-piece set.

Key: CHROM VANADIUM, hardened and **nickel-plated**. Box: impact-resistant plastic.

Order	Contents: A/F	LxWxH	Weight
			[g]
44867	ISO 2936-2, 2.5; DIN 6911-3, 4, 5, 6, 8 mm	133 x 72 x 14	175





No. 911BM7D, page 17



No. 911G-BM10, page 30



No. 911BZ7, page 34





#### **APPLICATIONS**

At angles up to 25°

- > speeds up work in hard-to-reach locations,
- > easy but still precise entry of key into socket.

#### MATERIAL

Highly alloyed chrome-vanadium steel

- ensures a long working-life, good torque-resistance, andoptimum hardness
- > see table on page 14 for test torques

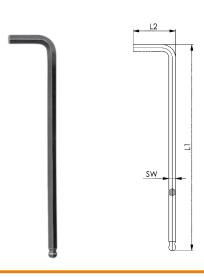
#### **EXECUTION AND SURFACE FINISH**

hardened, steel-grey (version C) hardened and nickel-plated (version D)

# No. 911LG-C

# Ball-ended hexagon key (mm), extra long version

CHROM VANADIUM, hardened, steel-grey.



Order	SW	L1 x L2	Weight
no.	[mm]	[mm]	[g]
46086	1,5	91,5 x 15,5	2
45898	2,0	102,0 x 18,0	3
45823	2,5	114,5 x 20,5	6
45831	3	129 x 23	9
45849	4	144 x 29	19
45856	5	165 x 33	34
45864	6	186 x 38	54
45872	8	208 x 44	110
45880	10	234 x 50	190
46060	12	262 x 57	295

# Recommendations







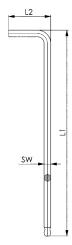
No. 911L-HZ 9D, page 33

# No. 911LG-D

# Ball-ended hexagon key (mm), extra long version

CHROM VANADIUM, hardened and nickel-plated.





Order	SW	L1 x L2	Weight
no.	[mm]	[mm]	[g]
47209	1,5	91,5 x 15,5	2
47217	2,0	102,0 x 18,0	3
47225	2,5	114,5 x 20,5	6
47233	3	129 x 23	9
47241	4	144 x 29	19
47258	5	165 x 33	34
47266	6	186 x 38	54
47274	8	208 x 44	110
47282	10	234 x 50	190
47290	12	262 x 57	295

#### Recommendations



No. 911LG-HM9D, page 26



No. 911LG-WM9, page 27



# No. 911LG-HM9F

# COLOR ball-ended hexagon key key holder

9-piece. Key: ball-ended hexagon key **extra long** (mm), CHROME VANADIUM, hardened and **nickel-plated** and colour-coded.

Order	Contents: A/F	Weight
no.		[g]
47001	1.5, 2, 2.5, 3, 4, 5, 6, 8, 10 mm	410

# Advantage:

- find it fast
- powder-coated **colour-coding** by key width
- no more danger of mix-up.






No. 911LG-H100F, page 24



No. 911LG-H100, page 24



No. 911LG-HM9D, page 26





# No. 911LG-H100F

# COLOR ball-ended hexagon key $100^{\circ}$ - key holder

9-piece.

Key: ball-ended hexagon key **extra long** (mm), 100° **bend angle**, CHROME VANADIUM, hardened, **chromium-plated** and **colour-coded**.



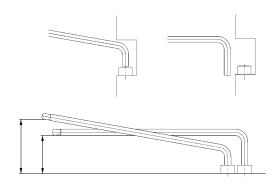
Order	Contents: A/F	Weight
no.		[g]
47100	1.5, 2, 2.5, 3, 4, 5, 6, 8, 10 mm	390

# Advantage:

- find it fast
- powder-coated **colour-coding** by key width
- no more danger of mix-up.
- convenient 100° bend
- better screw access through reduced length of the short shank
- secure working even in narrow spaces.

# **Dimensions:**

Order no.	SW	L1 x L2
	[mm]	[mm]
	1,5	92 x 8
	2,0	102 x 8
	2,5	114 x 10
	3	127 x 13
47100	4	144 x 14
	5	165 x 18
	6	186 x 22
	8	208 x 28
	10	234 x 32



## Recommendations



No. 918-HT8F, page 39

# No. 911LG-H100

# Ball-ended hexagon key 100° - key holder


9-piece.

Key: ball-ended hexagon key extra long (mm), 100° bend angle, CHROME VANADIUM, hardened and chromium-plated.

Order	Contents: A/F	Weight
no.		[g]
47175	1.5, 2, 2.5, 3, 4, 5, 6, 8, 10 mm	380

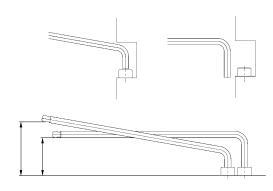
#### Advantage:

- Convenient 100° bend
- better screw access through reduced length of the short shank
- secure working even in narrow spaces.



# **Dimensions:**

Order	sw	L1 x L2
no.	[mm]	[mm]
	1,5	92 x 8
	2,0	102 x 8
	2,5	114 x 10
	3	127 x 13
47175	4	144 x 14
	5	165 x 18
	6	186 x 22
	8	208 x 28
	10	234 x 32



## Recommendations





#### No. 911L-TB9D

# Ball-ended hexagon screwdriver TURBALL - key holder

With flat ball end and magnetic insert at the long end (from WAF 3 mm)

9-part in the flip key holder

Key: Ball-ended hexagon screwdriver, extra-long (mm) with flat ball end and magnetic insert at the long end (from WAF 3 mm)

CHROME-VANADIUM, hardened and chromium-plated

Order	Contents: A/F	Weight
no.		[g]
555046	1.5, 2, 2.5, 3, 4, 5, 6, 8, 10 mm	425

# Advantage:

- reliably secures inserted screws with hexagon socket
- the ideal tool whenever screws are to be inserted in deep-seated, horizontal, ascending or descending bores
- achieves the maximum permitted torque thanks to the flat 25° ball end
- the practical folding bracket allows easy removal of the key



# **Dimensions:**


Order	SW	L1 x L2
no.	[mm]	[mm]
	1,5	91,5 x 15,5
	2,0	102,0 x 18,0
	2,5	114,5 x 20,5
	3,0	129,0 x 23,0
555046	4,0	144,0 x 29,0
	5,0	165,0 x 33,0
	6,0	186,0 x 38,0
	8,0	208,0 x 44,0
	10,0	234,0 x 50,0











# No. 911LG-HK9D

# Ball-ended hexagon screwdriver with holding ball - key holder

With holding ball on the long end (from 3 mm width), 9-part. Key: ball-ended hexagon screwdriver **extra long** (mm) with ballend and holding ball on the long end (from SW 3 mm) CHROME VANADIUM, hardened and **chromium-plated**.





Order	Contents: A/F	Weight
no.		[g]
565654	1.5, 2, 2.5, 3, 4, 5, 6, 8, 10 mm	415

# Advantage:

- The spring-loaded holding ball reliably and firmly holds hexagon socket screws placed on it
- The ideal tool when screws should be screwed into holes that are deep, horizontal, or facing upward or downward

# **Dimensions:**

Order	SW	L1 x L2
no.	[mm]	[mm]
565654	1,5	91,5 x 15,5
	2,0	102,0 x 18,0
	2,5	114,5 x 20,5
	3,0	129,0 x 23,0
	4,0	144,0 x 29,0
	5,0	165,0 x 33,0
	6,0	186,0 x 38,0
	8,0	208,0 x 44,0
	10,0	234,0 x 50,0





# No. 911LG-HM9C

# Ball-ended hexagon key -Key holder (metric)

9-piece. Key: ball-ended hexagon key no. 911LG extra long (mm), CHROME VANADIUM, hardened, steel-grey. Holder: with self-service rack slot.

Order	Contents: A/F	Weight
no.		[g]
46524	1.5, 2, 2.5, 3, 4, 5, 6, 8, 10 mm	440



# Recommendations



No. 911LG-BM8C, page 28



No. 911LG-HM9D

# Ball-ended hexagon key -Key holder (metric)

Key: ball-ended hexagon hey no. 911LG extra long (mm), CHROME VANADIUM, hardened and nickel-plated.

Holo	ler: ۱	with	self	-ser	vice	rac	k sl	ot

Order	Contents: A/F	Weight
no.		[g]
46805	1.5, 2, 2.5, 3, 4, 5, 6, 8, 10 mm	440





No. 911LG-HM9F, page 23



No. 911LG-HZ13D, page 33



# No. 911LG-HM9NI

# Ball-ended hexagon key key holder, stainless steel

9-piece set in flip key holder Key: ball-ended hexagon key **extra long** (mm) stainless steel





Order	Contents: A/F	Weight
no.		[g]
49700	1.5, 2, 2.5, 3, 4, 5, 6, 8, 10 mm	420

# Advantage:

- The practical flip holder allows easy removal of keys
- Durable stainless steel version

# **Dimensions:**

Order	sw	L1 x L2
no.	[mm]	[mm]
	1.5	91,5 x 15,5
	2,0	102,0 x 18,0
	2,5	114,5 x 20,5
	3,0	129 x 23
49700	4,0	144 x 29
	5,0	165 x 33
	6,0	186 x 38
	8,0	208 x 44
	10,0	234 x 50





No. 911LG-H100F, page 24



# No. 911LG-WM9

# Ball-ended hexagon key -Workshop stand (mm)

9-piece.
Key: ball-ended hexagon key no. 911LG, extra long (mm),
CHROME VANADIUM, hardened, nickel-plated. Stands: single-grade, impact-resistant plastic, with clips for connecting further workshop stands.

Order	Contents: A/F	Weight
no.		[g]
42341	1.5, 2, 2.5, 3, 4, 5, 6, 8, 10 mm	615





No. 906-WM9, page 13



No. 918-HT8C, page 40



# No. 911LG-BM8C

# Ball-ended hexagon key - Key box

8-piece.

Key: ball-ended hexagon key no. 911LG, extra long (mm), CHROME VANADIUM, hardened, steel-grey. Box: impact-resistant plastic with self-service rack slot.

Order	Contents: A/F	LxWxH	Weight
no.			[g]
46011	2, 2.5, 3, 4, 5, 6, 8, 10 mm	265 x 88 x 17	530



#### Recommendations



No. 911LG-HMC, page 26



No. 911L-BM8D, page 18

# No. 911LG-BM8D

# Ball-ended hexagon key - Key box

8-piece

Key: ball-ended hexagon hey no. 911LG extra long (mm), CHROME VANADIUM, hardened and nickel-plated. Box: impact-resistant plastic with self-service rack slot.

Order	Contents: A/F	LxWxH	Weight
110.			[g]
46078	2, 2.5, 3, 4, 5, 6, 8, 10 mm	265 x 88 x 17	530



#### Recommendations



No. 911LG-WM9, page 27



No. 911LG-HM9F, page 23

# No. 909EG7

# **Ball-ended SCHRAUB-boy**

Grip: from ergonomic 2-component housing. Lift mechanism offers convenient access to the blades. Blades: hardened and nickel-plated.

Order	Contents: A/F	Weight
no.		[g]
45641	2.5, 3, 4, 5, 6, 8, 10	280



# Recommendations



No. 906M, page 9



No. 910, page 9



#### **No. 966QGE**

# Double hexagon key (metric) with ergonomic 2-component T-grip

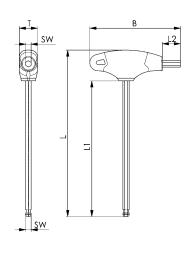
Blade: CHROME VANADIUM, hardened and chromium-plated, with black tip.

Grip: impact-resistant plastic (cadmium-free), black/red with lateral take-off.

Short arm for final tightening. Long ball-head blade for speed.

Order	SW	L1	В	L	L2	Т	Weight
no.	[mm]						[g]
47670	3	125	75	151	15	16	25
47613	4	125	75	151	15	16	33
47621	5	150	100	184	20	21	60
47639	6	150	100	184	20	21	83









No. 909EG7, page 28

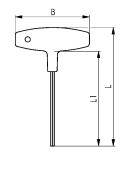
# **No. 906QGE**

# Ball-ended hexagon key (metric) with ergonomic 2-component T-grip Blade: CHROME VANADIUM, hardened and nickel-plated.

Grip: impact-resistant plastic (cadmium-free), black/red.



Order	SW	L1	В	L	Weight
no.	[mm]				[g]
47118	4	150	80	175	40
47126	5	150	100	181	65
47134	6	150	100	181	80
47142	8	200	100	231	130



# Recommendations



No. 911LG-WM9, page 27

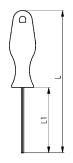
# No. 906GE

# Ball-ended hexagon key (metric) with ergonomic 2-component screwdriver grip

Blade: CHROME VANADIUM, hardened and nickel-plated. Grip: impact-resistant plastic (cadmium-free), black/red.

Description of the second	
-	

Order	sw	L1	L	Weight
no.	[mm]			[g]
45757	2,5	100	190	35
45765	3,0	100	190	35
45773	4,0	100	200	50
45781	5,0	100	200	75
	-			





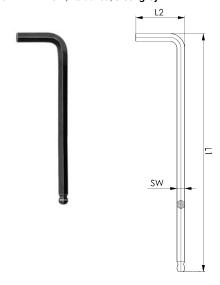
page 24



# No. 911G-C

# Ball-ended hexagon key (metric)

CHROM VANADIUM, hardened, steel-grey.



Order	SW	L1 x L2	Weight
no.	[mm]	[mm]	[g]
46458	1,5	46,5 x 15,5	1
46474	2,0	52,0 x 18,0	2
46490	2,5	58,5 x 20,5	3
46516	3	66 x 23	5
46532	4	74 x 29	11
46557	5	85 x 33	20
46573	6	96 x 38	32
46599	8	108 x 44	65
46466	10	122 x 50	113

#### Recommendations



No. 911G-TM7, page 30



No. 911G-BM10, page 30

# No. 911G-BM10

# Ball-ended hexagon key - Key box

Keys: ball-ended hexagon key (metric) no. 911G, short version, CHROME VANADIUM, hardened and steel-grey. Box: impact-resistant plastic with self-service rack slot.



Order	Contents: A/F	LxWxH	Weight
no.			[g]
46052	2, 2.5, 3, 4, 5, 6, 8, 10 mm	170 x 88 x 17	320

# Recommendations



No. 911LG-HM9F, page 23



No. 911LG-HZ13D, page 33

# No. 911G-TM7

# Ball-ended hexagon key - Key wallet

7-piece set.

Keys: ball-ended hexagon key (metric) no. 911G, short version, CHROM VANADIUM, hardened, **steel-grey**.
Plastic wallet with slot for self-service rack and reusable closure.

Order	Contents: A/F	Weight
no.		[g]
46102	1.5, 2, 2.5, 3, 4, 5, 6 mm	75



# Recommendations



No. 911TZ, page 34



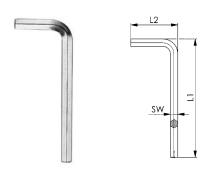
No. 908-TT9, page 36



# No. 2936DZ

# Hexagon keys (inch)

CHROM VANADIUM, hardened and **nickel-plated**. End face machined, edges of end face chamfered.



Order	SW	sw	L1 x L2	Weight
no.	[mm]	[inch]	[mm]	[g]
43299	1,3	0,05	41 x 13	0,7
43307	1,59	1/16	47 x 16	1,0
42648	2,0	5/64*	52,0 x 18,0	1,8
43323	2,38	3/32	58 x 20	2
43331	3,18	1/8	66 x 23	5
42671	4,0	5/32*	74 x 29	10
43356	4,76	3/16	85 x 33	15
43364	5,56	7/32	91 x 36	23
43372	6,35	1/4	96 x 38	31
42705	7,0	9/32*	102 x 41	43
42713	8,0	5/16*	108 x 44	59
43406	9,53	3/8	122 x 50	92
43422	12,70	1/2	145 x 63	206
43448	15,88	5/8	176 x 76	350
42788	19,0	3/4*	199 x 89	617
42796	22,0	7/8*	222 x 102	920
43471	25,40	1	275 x 125	1390

The 0.05" A/F key is in fact 1.27 mm, which is precisely 0.05".

Keys marked  $^{\star}$  correspond to the metric size. Above 5/32" A/F they are marked with both sizes.

#### Recommendations



page 34

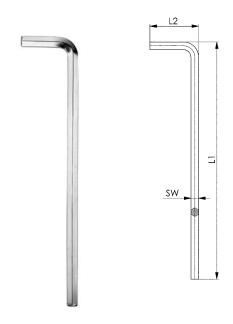


No. 911HZ 9D, page 32

# No. 2936LDZ

# Hexagon keys (inch), long version

CHROM VANADIUM, hardened and nickel-plated. End face machined, edges of end face chamfered.



Order	SW	SW	L1 x L2	Weight
no.	[mm]	[inch]	[mm]	[g]
43273	1,59	1/16	92 x 16	1,5
42895	2,0	5/64*	102,0 x 18,0	3,0
43539	2,38	3/32	114 x 20	3,5
43547	3,18	1/8	129 x 23	7,4
43604	3,57	9/64	140 x 26	12
42937	4,0	5/32*	144 x 29	18
43562	4,76	3/16	165 x 33	26
43588	6,35	1/4	186 x 38	54
43596	7,0	9/32*	197 x 41	74
42960	8,0	5/16*	208 x 44	100
43612	9,53	3/8	234 x 50	156
43638	12,70	1/2	277 x 89	360
43018	19,0	3/4*	379 x 89	1100

Keys marked \* correspond to the metric size. Above 5/32" A/F they are marked with both sizes.



page 33



page 33



# No. 906QZ

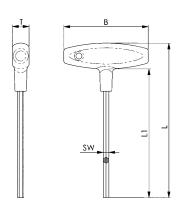
# Hexagon keys (inch) with T-grip

Key: CHROM VANADIUM, hardened and **nickel-plated**. Grip: impact-resistand plastic (cadmium-free) yellow.

Order	sw	sw	L1	В	L	Т	Weight
no.	[inch]	[mm]					[g]
45120	5/64*	2,00	100	80	125	16	28
44883	3/32	2,38	100	80	125	16	30
44891	1/8	3,18	150	80	175	16	37
45252	5/32*	4,00	150	80	175	16	45
45260	5/32*	4,00	200	80	225	16	53
44917	3/16	4,76	150	100	182	20	73
44933	1/4	6,35	150	100	182	20	93
45294	5/16*	8,00	150	100	182	20	120
45310	5/16*	8,00	200	100	232	20	140

Keys marked \* correspond to the metric size.











No. 907Q-WT7, page 38

# No. 911HZ 9D

# Key holder (inch)

with inch hexagon keys no. 2936DZ, 9-piece set. Keys: CHROME VANADIUM, hardened and **nickel-plated**. End face machined. Edges of end face chamfered. Holder: with slot for self-service rack.

Order	Contents: A/F	Weight
no.		[g]
44156	1/16, 5/64, 3/32, 1/8, 5/32, 3/16, 3/16, 1/4, 5/16, 3/8"	232



# Recommendations



No. 911LG-HZ13D, page 33



No. 911-HM9D, page 20



No. 911G-TM7, page 30



# No. 911L-HZ 9D

# Key holder (inch)

with inch hexagon keys no. 2936LDZ, **extra long**, 9-piece set. Key: CHROME VANADIUM, hardened and **nickel-plated**. End face machined. Edges of end face chamfered. Holder: with self-service rack slot

Order	Contents: A/F	Weight
no.		[g]
44164	1/16, 5/64, 3/32, 1/8, 5/32, 3/16, 1/4, 5/16, 3/8"	395





# No. 911LG-HZ13D

# Key holder, ball-ended (inch)

with ball-ended inch hexagon keys, **extra long**, 13-piece set. Key: CHROME VANADIUM, hardened and **nickel-plated**. End face machined. Edges of end face chamfered. Holder: with self-service rack slot.

Order	Contents: A/F	Weight
no.		[g]
44180	0,05, 1/16, 5/64, 3/32, 7/64, 1/8, 9/64, 5/32, 3/16, 7/32, 1/4, 5/16, 3/8"	440



#### Recommendations



No. 911LG-HM9D, page 26



No. 918-HT8C, page 40



# No. 911BZ7

# Key box (inch)

with inch hexagon keys no. 2936DZ, 7-piece set.
Keys: CHROME VANADIUM, hardened and **nickel-plated**.
End face machined. Edges of end face chamfered.
Box: from impact-resistant **plastic** with self-service rack slot.

Order no.	Contents: A/F	L×W×H	Weight
			[g]
44842	5/64, 3/32, 1/8, 5/32, 3/16, 7/32, 1/4"	133x72x14	140



#### Recommendations



No. 911TZ, page 34



No. 911BM7D, page 17



No. 6911 BM7, page 21

No. 911TZ

# Key wallets (inch)

with inch hexagon keys no. 2936DZ 9, 11 and 14-piece set. Keys: CHROME VANADIUM, hardened and **nickel-plated**. End face machined. Edges of end face chamfered. Plastic wallet with slot for self-service rack and reusable closure.

Order	Size Contents: A/F		Weight
110.			[g]
43893	9	0.05, 1/16, 5/64, 3/32, 1/8, 5/32, 3/16, 7/32, 1/4"	100
43901	11	0.05, 1/16, 5/64, 3/32, 1/8, 5/32, 3/16, 7/32, 1/4, 5/16, 3/8"	250
43919	14	0.05, 1/16, 5/64, 3/32, 1/8, 5/32, 3/16, 7/32, 1/4, 5/16, 3/8, 7/16, 1/2, 9/16"	850



Recommendations



No. 911TM, page 18



page 30



# **TORX-Screwdrivers**

**TORX®** is a registered trademark of Camcar/Textron Inc.

#### **PROFILE**

The wave-profile provides a large surface for force and torque transfer

- > optimum grip and long tool-life
- > see table on right for test torques.

#### **MATERIAL**

highly alloyed CHROME-VANADIUM steel

#### **EXECUTION AND SURFACE FINISH**

- > hardened and steel-grey
- > hardened and chromium-plated

# SCREWDRIVERS WITH HANDLE,

for TORX-screws, compliment the well-known advantages of this type of screw.

> best possible force transfer by handy gripforms.

Table showing TORX-sockets for thread diameters and types of screw.

	TOI	RX®	Test			S	crews w	ith TOR	K-socke	ts		
M		torque			metric (M)					Self-tapping (St)		
9	Size	A mm	Nm	DIN 4762 DIN 912	DIN 963 DIN 965	DIN 964 DIN 966	DIN 7984 DIN 6912	DIN 7985	DIN 7991	DIN 7981	DIN 7972 DIN 7982	DIN 7973 DIN 7983
	T 6 T 7	1,70 1,99	0,75 1,4	*	*	*	*	*	*	*	*	*
	T8 T9	2,31 2,50	2,2 2,8	2,5	2,5	2,5 -	- -	2,5	-	2,9	2,9	2,9 -
	T10 T15	2,74 3,27	3,7 6,4	3	3 3,5	3 3,5	3 -	3 3,5	3 -	3,5 3,9	3,5 3,9	3,5 3,9
	T20 T25	3,86 4,43	10,5 15,9	4 5	4 5	4 5	4 5	4 5	4 5	4,2 4,8/5,5	4,2 4,8/5,5	4,2 4,8/5,5
	T27 T30	4,99 5,52	22,5 31,1	* 6	* 6	* 6	* 6	* 6	* 6	6,3	6,3	* 6,3
	T40 T45	6,65 7,82	54,1 86,2	8 *	8 *	8 *	8	8	8	- *	- *	- *
	T50 T55	8,83 11,22	132 252	10 12	10 –	10 –	10 12	10 -	10 12	- -	- -	-

<sup>\*</sup> Special screws

# No. 908

# **TORX** angled key

CHROM VANADIUM, hardened, steel-grey.



Order	TORX	А	L1 x L2	Weight
no.			[mm]	[g]
46540	T 6	1,70	44,5 x 18,5	1,9
46565	T 7	1,99	50,5 x 18,5	2,0
46581	T 8	2,31	51 x 19	2,8
46607	Т9	2,50	51 x 19	3,4
46615	T10	2,74	54 x 20	3,6
46623	T15	3,27	57,5 x 21,5	5,2
46631	T20	3,86	61 x 23	6,5
46649	T25	4,43	64,5 x 24,5	9,4
46656	T27	4,99	69,5 x 26,5	15
46664	T30	5,52	76 x 30	20
46672	T40	6,65	83 x 33	31
46680	T45	7,82	91 x 37	44
46698	T50	8,83	95 x 32	62
46706	T55	11.22	108 x 35	126





# **TORX-Screwdrivers**

# No. 908-TT9

# **TORX** key wallet

with TORX Key no. 908, 9-piece set.
Keys: CHROME VANADIUM, hardened and steel-grey.
Plastic wallet with slot for self-service rack and reusable closure.

Order	Contents TORX	Weight
no.		[g]
43836	T6, 7, 8, 9, 10, 15, 20, 25, 30	65



# Recommendations



No. 918-HT8C, page 40

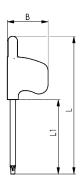
# No. 907SH

# TORX keys with flag-type grip

Blade: CHROME-VANADIUM, hardened and **steel-grey**. Grip: impact-resistant plastic (cadmium-free), green.

Order no.	TORX	А	L1	В	L	Weight
						[g]
46185	T5	1,42	35	22	69	3,5
46847	T6	1,70	35	22	69	3,6
46854	T7	1,99	35	22	69	3,7
46862	T8	2,31	40	22	74	5,8
46870	Т9	2,50	40	22	74	6,3
46888	T10	2,74	40	22	74	6,8
46896	T15	3,27	45	22	79	7,5
46987	T20	3,86	45	22	79	8,0





Recommendations



No. 929MB-25, page 41



No. 907Q-WT7, page 38



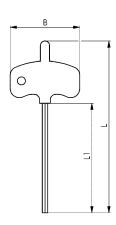
#### No. 907S

#### TORX key with small grip

Blade: CHROME-VANADIUM, hardened and **steel-grey**. Grip: impact-resistant plastic (cadmium-free), green.

Order	TORX	А	L1	В	L	Weight
no.						[g]
46730	T 6	1,70	35	38	70	14
46748	T 7	1,99	35	38	70	14
46755	T 8	2,31	40	38	75	14
46763	Т9	2,50	40	38	75	15
46771	T10	2,74	40	38	75	15





#### Recommendations



No. 929SB-33, page 41

## No. 907LE

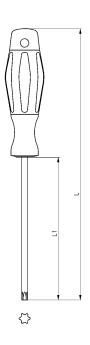
## **TORX** key with ergonomic 2-component screwdriver grip Blade: CHROME-VANADIUM, hardened and chromium-plated

with black tip.

Grip: impact-resistant plastic (cadmium-free), black/green.

Order	TORX	А	L1	L	Weight
no.					[g]
47407	Т8	2,31	60	140	37
47415	Т9	2,50	60	140	37
47423	T10	2,74	80	160	39
47431	T15	3,27	80	170	41
47449	T20	3,86	100	190	56
47456	T25	4,43	100	200	60





#### Recommendations



No. 918-HT8C, page 40





#### No. 907Q

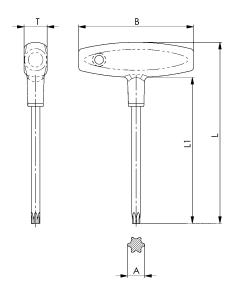
## **TORX** key with T-grip

Blade: CHROME-VANADIUM, hardened and **chromium-plated** with black tip.

Grip: impact-resistant plastic (cadmium-free), green.

Order	TORX	А	В	L	L1	Weight
no.						[g]
45906	Т9	2,50	80	125	100	35
45914	T10	2,74	80	125	100	35
45922	T15	3,27	80	125	100	36
45930	T20	3,86	100	125	100	60
45948	T25	4,43	100	125	100	60
45955	T27	4,99	100	131	100	70
45963	T30	5,52	100	131	100	75
45989	T40	6,65	100	131	100	80
46029	T50	8,83	120	188	150	160







## No. 907Q-WT7

## **TORX** workshop stand

with T-grip TORX key no. 907Q, 7-piece set. Blades: CHROME-VANADIUM, hardened and **chromiumplated** with black tip.

plated with black tip.
Grip: impact-resistant plastic (cadmium-free), green.
Stand: single-grade, impact-resistant plastic with clips for connecting further workshop stands.

Order	Contents: TORX x blade length L1	Weight
no.		[g]
46722	T10x100, T15x100, T20x100, T25x100, T30x100, T40x100, T50x150	660





#### Recommendations



No. 906-WM9, page 13



#### No. 918-HT8F

### COLOR ball-ended TORX key key holder

8-piece. Key: CHROME VANADIUM, **long**, hardened, **nickel-plated** and colour-coded.

Order	Contents TORX	Weight
no.		[g]
48918	T9, 10, 15,20, 25, 27, 30, 40	147

#### Advantage:

- Quick location
- powder-coated **colour-coding** by size
- no risk of confusion



#### Recommendations



No. 911LG-H100F, page 24



No. 929SB-33, page 41





#### No. 908L-HT13C

#### **TORX** key holder

with TORX keys, **extra long**, 13-piece set. Key: CHROME VANADIUM, hardened, **steel-grey**. Holder: with self-service rack slot.

Order	Contents TORX	Weight
no.		[g]
45369	T5, 6, 7, 8, 9, 10, 15, 20, 25, 27, 30, 40, 50	440





## No. 918-HT8C

### **Ball-ended TORX hexagon key**

with TORX ball-ended hexagon keys, **long**, 8-piece set. Key: CHROME VANADIUM, hardened, **steel-grey**. Holder: with self-service rack slot.

Order	Contents TORX	Weight
no.		[g]
48900	T9, 10, 15, 20, 25, 27, 30, 40	165





#### Recommendations



No. 907Q-WT7, page 38



No. 911HZ 9D, page 32



No. 911-HM9C, page 19



#### No. 929MB-25

## Mini-Bit-Set made of high quality tool steel

with screwdriver holder and magnetic extension. two-component box, black-orange.
Bits from high-quality tool steel, hardened, zinc-plated, colour-coded.



Order	LxWxH	Weight
no.		[g]
48264	67 x 22 x 117	200

#### Design:

In practical plastic box, with screwdriver holder and magnetic extension. Content:

- 7 Hexagon socket screwdriver: 0.7 0.9 1.3 1.5 2.0 2.5 3.0 mm
- 4 PHILLIPS screwdriver: 000 00 0 1
- 2 POZI screwdriver: 0 1
- 5 Slotted screwdriver: 1.0 1.5 2.0 2.5 3.0 mm
- 6 TORX screwdriver: T4 T5 T6 T7 T8 T9
- 1 Bit holder, magnetic
- 1 Screwdriver holder, aluminium

#### Application:

Ideal for use in the model-making and electrical industries.

#### Advantage:

- Quickly locate the required bits required through colour-coding
- Simply push the button to open the box
- Including storage pocket for your screws
- Magnetic holder for easy handling







No. 918-HT8F, page 39



No. 907SH, page 36

#### No. 929SB-33

## Precision-Bit Set made of high quality tool steel

with quick change bit holder.
Two-component box, black-orange.
Bits from high-quality tool steel, hardened, zinc-plated, colour-coded.



Order	LxWxH	Weight
no.		[g]
48280	67 x 22 x 117	295

#### Design:

In practical plastic box, with quick change bit holder. Content:

- 4 hexagon socket screwdrivers: 3 4 5 6 mm
- 4 PHILLIPS screwdriver: 1 2 2 3
- 4 screwdriver POZI: 1 2 2 3
- 4 screwdriver slot: 3 4 5 6 mm
- 8 TORX screwdrivers: T8- T10 T15 T20 T25 T27 T30 T40
- 7 TAMPER TORX: T10 T15 T20 T25 T27 T30 T40
- 1 bit-adapter: 1/4" x 1/4" quick change bit holder

#### Application:

The perfect companion for your daily work and your hobby.

#### Advantage:

- Quickly locate the required bits required through colour-coding
- Simply push the button to open the box
- Quick change bit holder for easy handling



## Recommendations



No. 908L-HT13C, page 40



No. 907Q-WT7, page 38



## TOOLS FOR THREADED FASTENERS FOR TRADE AND INDUSTRY.

Troughout the world, AMF is a hallmark for high-quality screwdriving tools for tradespeople and industry.

Our products prove themselves millions of times every day.

#### FROM DIN TO COMPANY STANDARDS.

Technical perfection is our standard. The results of this quality: a long working-life, precise transmission of force and thus the greatest possible safety, and user-friendliness in every detail. From socket wrenches to hook wrenches, from pin wrenches to open-ended spanners, from drill drift to fire hydrant key, we have a broad and balanced program of screwdriving tools. Made of alloy steels with appropriate plated finishes for all applications. The following pages will give you an overview of this wide spectrum.

#### MADE-TO-MEASURE, FROM SMALL TO ENORMOUS.

One of our specialities is the manufacturer of special tools to customers' individual requirements. Special tools can also be made from existing ones but modified to meet your requirements. A drawing or sketch and the quantity required are all the information we need to quote.



#### APPLICATIONS AND SIZE RANGES HOOK WRENCHES DIN 1810A (CAT.-P. 44)

Size	DIN 1804 M		DIN 981	l 1	KMT	4 70852 M	11851-F DN
	□	Σ	Σ	κ Μ		Z O	Z O
12 - 14	-	-	-	-	-	-	-
16 - 20	6 8	-	-	-	-	- 10	-
25 - 28	10 12	15 17	2 3	-	- 0	- 16	-
30 - 32	14 16	- 20	- 4	-	1 -	18 20	-
34 - 36	18 20	-	-	-	-	- 22	-
38 - 45	26	25 30	5 6	-	-	24	10 15
40 - 42	22 24	-	-	-	4	26 28	-
45 - 50	26 28 - 30	30 -	6	-	-	- 35	-
52 - 55	32 35	35 -	7 -	-	-	-	20
58 - 62	38 40 - 42	40 -	8 -	-	-	- 45	- 25
65 - 70	-	45 50	9 10	-	- 9	48 52	- 32
68 - 75	45 48 - 50	- 55	- 11	-	- 10	50 55	-
80 - 90	52 - 55 58 - 60	60 -	12 -	-	- 12	60 70	-
85 - 92	-	65 70	13 14	-	-	65 -	- 50
95 - 100	62 - 65 68 - 70	-	-	-	13 14	75 80	-
98 - 105	-	75 80	15 16	-	- 15	-	-
The surface of the su		1112-151-16	oldin of tell	50.00 00			

Size	DIN 1804 M	Σ	LDIN981	KML	KMT	DIN 70852 M	DIN 11851-F DN
110 - 115	72 - 75 80	85 -	17 -	-	16 -	-	65
120 - 130	85 90	90 100	18 20	-	17 19	- 105	-
135 - 145	95 100	110 120	22 -	- 24	20 22	- 115	-
155 - 165	105 - 110 115 - 120	120 - 130 130 - 140	24 26	26 28	24 26	125 135	-
180 - 195	125 - 130 140	140 - 150 150	28 30	30 -	- 32	150 -	-
205 - 220	150 160	- 170 - 190	- 34	- 38	34	175 180	-
230 - 245	170 180	180 -	36 -	-	-	190 -	-

<u> </u>	DIN1804	DI	N981				
Size	М	Tr	нм				
260 - 270	190 200	220x4 210x4	3044 42 T	-	-	-	-
280 - 300	-	220x4 240x4	44 T 48 T	-	-	-	-
300 - 320	-	240×4 250×4	48 T 50 T	-	-	-	-
320 - 345	-	250×4 -	50 T	-	-	-	-
350 - 375	-	-	-	-	-	-	-
380 - 400	-	-	-	-	-	-	-
480 - 500	-	-	-	-	-	-	-



#### ADJUSTABLE HOOK WRENCHES WITH NOSE NO. 771C AND NO. 771MD (CAT.-P. 50)

Size	DIN 1804		DIN 981		DIN 11851-F
	M	M	KM	KML	DN
20 - 42	8 - 24	12 - 25	1 - 5	-	10
45 - 90	26 - 60	30 - 65	6 - 13	-	15 - 50
95 - 165	62 - 120	75 - 140	15 - 26	24 - 28	65 - 100





### HOOK WRENCHES NO. 775 (CAT.-P. 46, 48)

Size	DIN 1804		DIN 981		КМТ	DIN 11851-F	DIN 70852
	M	M	KM	KML		DN	M
20 - 35	8 - 18	12 - 20	1 - 4	-	0 - 2	-	10 - 20
35 - 60	20 - 38	25 - 40	5 - 8	-	3 - 7	10 - 20	22 - 42
60 - 90	40 - 60	45 - 65	9 - 13	-	8 - 12	25 - 40	42 - 70
90 - 155	58 - 110	70 - 130	14 - 24	24, 26	13 - 24	50 - 100	70 - 125
155 - 230	105 - 170	120 - 190	24 - 36	26 - 38	24 - 38	125 - 150	125 - 190

## HOOK WRENCHES DIN 1810B AND NO. 776 (CAT.-P. 45, 47, 49, 50)

1810B Size	DIN 1816 M	776 Size
16 - 18	6	16 - 22
20 - 22	8	
25 - 28	10	
25 - 26	12	22 - 35
30 - 32	14	22 - 30
30 - 32	16	
34 - 36	18	
34 - 36	20	
40 - 42	22	
40 - 42	24	
	26	
45 - 50	28	35 - 60
	30	
52 - 55	32	
52 - 55	35	
58 - 62	38	
36 - 62	40	60 - 90

	1810B Size	DIN 1816 M	776 Size
	58 - 62	42	
	68 - 75 80 - 90	45	
		48	
		50	60 - 90
		52	00 - 90
		55	
		58	
		60	
		62	
	95 - 100	65	
	95 - 100	68	
		70	
		72	95 - 155
	110 - 115	75	
UEN		80	
110	120 - 130	85	
111	120 - 130	90	

1810B Size	DIN 1816 M	776 Size
135 - 145	95	
135 - 145	100	95 - 155
	105	90 - 100
155 - 165 180 - 195	110	
	115	
	120	
	125	
	130	165 - 230
	140	100 - 230
205 - 220	150	
205 - 220	160	
230 - 245	170	
230 - 245	180	_
260 - 270	190	_
	200	_
CHARLES TO STREET		



## **Hook wrench with nose**

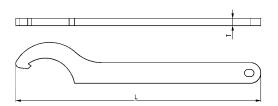
#### **DIN 1810A**

#### Hook wrench with nose

for grooved nuts according to DIN 1804 and bearing nuts according to DIN 981.

Tempered steel, hardened and blued in black oxide finish. Rounded edges for better handling.





Recommendations



No. 775C, page 48

No. 771Md, page 50

Order	Size D1 - D2	L	Т	Weight
no.	5. 52			[g]
54585	12- 14	110	3	25
54593	16- 20	110	3	25
54601	25- 28	136	4	45
54619	30- 32	136	4	50
54627	34- 36	170	5	90
54387	38- 45 *	170	5	95
54635	40- 42	170	5	90
54643	45- 50	206	6	155
54650	52- 55	206	6	160
54668	58- 62	240	7	260
54403	65- 70 *	240	7	255
54676	68- 75	240	7	255
54684	80- 90	280	8	410
54429	85- 92 *	280	8	410
54692	95-100	280	8	405
54445	98- 105 *	290	8	405
54700	110-115	335	10	745
54718	120-130	335	10	720
54726	135-145	385	10*	1000
54734	155-165	385	10*	965
54742	180-195	470	10*	1500
54759	205-220	470	10*	1580
54767	230-245	568	10*	2250
54775	260-270	568	10*	2250
54783	280-300	680	15	5150
54841	300-320	695	15	5100
54791	320-345	695	15	5200
54809	350-375	735	15	5200
54817	380-400	770	15	6700
54825	480-500	988	20	13000
Size not i	ncluded in DIN, dimensions sir	nilar to DIN		

Size not included in DIN, dimensions similar to DIN

#### On request:

Intermediate sizes and other material thicknesses for quantities above 100 on request. Available in stainless steel on request (up to 6 mm thick).

#### **DIN 1810AD**

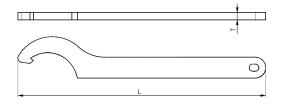
#### Hook wrench with nose

for grooved nuts to DIN 1804 and bearing nuts to DIN 981. Special steel, machined nose, edges ground, hardened and high-grade zinc-plated.
Rounded edges for better handling.



Order no.	Size	L	Т	Weight
110.				[g]
55103	16- 20	110	3	25
55111	25- 28	136	4	45
55129	30- 32	136	4	50
55137	34- 36	170	5	90
55152	40- 42	170	5	90
55160	45- 50	206	6	155
55178	52- 55	206	6	160
55186	58- 62	240	7	260
55202	68- 75	240	7	255
55210	80- 90	280	8	410
55236	95-100	280	8	405
55251	110-115	335	10	745
55269	120-130	335	10	720
55277	135-145	385	10*	1000
55285	155-165	385	10*	965

<sup>\*</sup> Thickness not to DIN



#### Recommendations



No. 775NI, page 48



## Hook wrench with pin

#### **DIN 1810B**

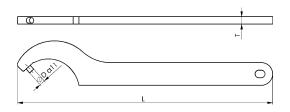
#### Hook wrench with pin

for nuts with radial holes to DIN 1816. Special steel, hardened and **blued**. **Rounded edges for better handling.** 



Order	Size	dia. D	L	Т	Weight
no.					[g]
54874	12- 14	2,0	110	3	25
54882	16- 18	2,5	110	3	25
54890	20- 22	2,5	110	3	25
54908	25- 28	3	136	4	55
54916	30- 32	4	136	4	55
54924	34- 36	4	170	5	100
54932	40- 42	4	170	5	100
54940	45- 50	5	206	6	165
54957	52- 55	5	206	6	165
54965	58- 62	5	240	7	270
54973	68- 75	6	240	7	270
54981	80- 90	6	280	8	410
54999	95-100	8	280	8	410
55004	110-115	8	335	8*	610
55012	120-130	8	335	8*	610
55020	135-145	8	380	8*	790
55038	155-165	8	380	8*	790
55046	180-195	10	470	10*	1500
55053	205-220	10	470	10*	1580
55061	230-245	10	568	10*	2250
55079	260-270	10	568	10*	2250

<sup>\*</sup> Thickness not to DIN (..) similar DIN.



#### On request:

Intermediate sizes or other pin diameters for quantities above 100 on request. Avaible in stainless steel on request (up to 6 mm thick).

#### Recommendations





No. 776C, page 49

Order no.

No. 776Md, page 50

Size

#### **DIN 1810BD**

### Hook wrench with pin

for nuts with radial holes to DIN 1816. Special steel, hardened and **high-grade zinc-plated**. **Rounded edges for better handling**.



	55400	16- 18	2,5	110	3	25
	55418	20- 22	2,5	110	3	25
	55426	25- 28	3	136	4	55
	55434	30- 32	4	136	4	55
	55442	34- 36	4	170	5	100
	55459	40- 42	4	170	5	100
	55467	45- 50	5	206	6	165
	55475	52- 55	5	206	6	165
	55483	58 -62	5	240	7	270
	55491	68- 75	6	240	7	270
10B	55509	80- 90	6	280	8	410
Nr: 55491	55517	95-100	8	280	8	410
	55525	110-115	8	335	8*	630
	55533	120-130	8	335	8*	630
	55541	135-145	8	380	8*	800
	55558	155-165	8	380	8*	800

dia. D

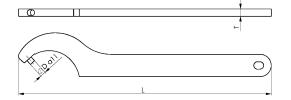
L

Т

Weight

[g]

<sup>\*</sup> Thickness not to DIN



#### Recommendations



No. 758S, page 52



## Hinged hook wrench, assembly version

## **ASSEMBLY VERSION**

#### **Advantages:**

- > Lightweight keys, for frequent actuation, reduced fatigue
- > Short version, fits into every pocket and toolbox

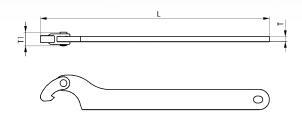
#### No. 775SC

## Hinged hook wrench with nose, assembly version

for grooved nuts to DIN 1804 and bearing nuts to DIN 981. Special steel, hardened and **blued**. **Rounded edges for better handling.** 

Order	Size	L	Т	T1	Weight
no.					[g]
56697	20-35	135	3	8	40
56705	35-60	175	4	11	85
56713	60-90	240	6	13	250
56721	90-155	300	7	15	425
56739	155-230	420	8	18	1015





#### Recommendations



No. 771, page 50

## No. 775SNI

## Hinged hook wrench with nose, assembly version, stainless steel

for grooved nuts to DIN 1804, bearing nuts to DIN 981 and for couplings and fittings to DIN 11851. Stainless steel.

Rounded edges for better handling.

Rost frei	
INOX STAINLESS STEEL	

Order	Size	L	Т	T1	Weight
no.					[g]
56796	20-35	135	3	8	35
56804	35-60	175	4	11	75
56812	60-90	240	5	13	185
56820	90-155	300	6	15	320
56838	155-230	420	8	18	860





#### Recommendations



No. 771Md, page 50



## Hinged hook wrench, assembly version

## **ASSEMBLY VERSION**

#### **Advantages:**

- > Lightweight keys, for frequent actuation, reduced fatigue
- > Short version, fits into every pocket and toolbox
- > All common pin diameters available.

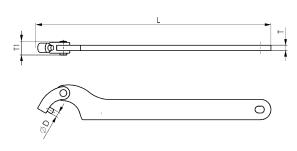
#### No. 776SC

## Hinged hook wrench with pin, assembly version

for nuts with radial holes to DIN 1816. Special steel, hardened and blued. Rounded edges for better handling.

Order	Size	dia. D	L	Т	T1	Weight
no.						[g]
51821	20-35	2,5	135	3	8	40
51839	20-35	3,0	135	3	8	40
51847	20-35	4,0	135	3	8	40
51854	35-60	4,0	175	4	11	85
51862	35-60	5,0	175	4	11	85
51870	60-90	5,0	245	6	13	250
51888	60-90	6,0	245	6	13	250
51896	90-155	6,0	300	7	15	425
51904	90-155	8,0	300	7	15	425
51912	155-230	8,0	420	8	18	1015






#### Recommendations





No. 776C, page 49

No. 776Md, page 50



Subject to technical alterations.

## Hinged hook wrench, industrial version

#### **INDUSTRIAL VERSION**

#### **Advantages:**

- > Longer shank for increased torque
- > Extended hook for greater contact and safer use
- > Strengthened rivet increases working life and permits transmission of greater forces, especially with smaller sizes
- > Even movement due to additional spring washer, one-handed operation possible

#### No. 775C

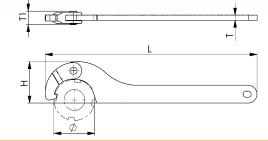
## Hinged hook wrench with nose, industrial version

for grooved nuts to DIN 1804 and bearing nuts to DIN 981. Special steel, hardened and **blued**. With hole for hanging up. Extended hook and shank, strengthened rivet, spring washer.

Rounded edges for better handling.

Order	Size Ø	L	н	Т	T1	Weight
no.						[g]
51649	20- 35	165	27	4	10,5	85
51656	35- 60	210	41	5	12,5	170
51664	60- 90	280	57	6	14,5	360
51672	90- 155	335	80	7	17,5	610
51680	155-230	460	116	8	17,5	1200





#### No. 775D

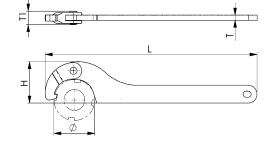
## Hinged hook wrench with nose, industrial version

for grooved nuts to DIN 1804 and bearing nuts to DIN 981. Special steel, edges ground, hardened and **nickel-plated**. With hole for hanging up. Extended hook and shank, strengthened rivet, spring washer.

Rounded edges for better handling.

Order no.	Size Ø	L	Н	Т	T1	Weight
51730	20 - 35	165	27	4	10,5	85
51748	35 - 60	210	41	5	12,5	170
51755	60 - 90	280	57	6	14,5	360
51763	90 -155	335	80	7	17,5	610
51771	155 -230	460	116	8	17,5	1200





#### No. 775NI

## Hinged hook wrench with nose, industrial version, stainless steel

for grooved nuts to DIN 1804, bearing nuts to DIN 981 and for couplings and fittings to DIN 11851.

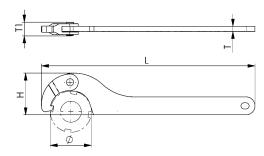
Stainless steel. With hole for hanging up.

Extended hook and shapk, strengthened rivet, spring washe

Extended hook and shank, strengthened rivet, spring washer. Rounded edges for better handling.

Rost frei	
AMAD SETION	

Order no.	Size Ø	L	Н	Т	T1	Weight
110.						[g]
52183	20- 35	165	27	4	10,5	85
52191	35- 60	210	41	5	12,5	170
52209	60- 90	280	57	6	14,5	360
52217	90- 155	335	80	6	17,5	580
52225	155-230	460	116	8	17,5	1200





## Hinged hook wrench, industrial version

#### **INDUSTRIAL VERSION**

#### **Advantages:**

- > Longer shank for increased torque
- > Extended hook for greater contact and safer use
- > Strengthened rivet increases working life and permits transmission of greater forces, especially with smaller sizes
- > Even movement due to additional spring washer, one-handed operation possible
- > Improved ratio of pin diameter to nut diameters

#### No. 776C

## Hinged hook wrench with pin, industrial version

for nuts with radial holes to DIN 1816. Special steel, hardened and **blued**. With hole for hanging up. Extended hook and shank, strengthened rivet, spring washer and optimised radial areas. **Rounded edges for better handling.** 

Order	Size	dia. D	L	Т	T1	Weight
no.						[g]
53058	16-22	2,5	135	3	7,5	50
53066	22-35	3,0	165	4	10,5	85
53074	35-60	4,0	205	5	12,5	170
53181	60-90	5,0	280	6	14,5	380
53082	60-90	6,0	280	6	14,5	380
53090	95-155	6,0	335	7	17,5	610
53199	95-155	8,0	335	7	17,5	610
53173	165-230	8,0	460	8	17,5	1200
53108	165-230	10,0	460	8	17,5	1200

Sizes 16-22 without retaining ring.







No. 776Md, page 50 DIN 1810B, page 45

	L	-
_+		<b>+</b>
_		
	2	. 1
		0)

#### No. 776D

## Hinged hook wrench with pin, industrial version

for grooved nuts to DIN 1816.

 $\bar{\text{Special}}$  steel, hardened and nickel-plated. With hole for hanging up.

Extended hook and shank, strengthened rivet, spring washer and optimised radial areas.

Rounded edges for better handling.

Order	Size	dia. D	L	Т	T1	Weight
no.						[g]
53116	16-22	2,5	135	3	7,5	50
53124	22-35	3,0	165	4	10,5	85
53132	35-60	4,0	205	5	12,5	170
53140	60-90	6,0	280	6	14,5	380
53157	95-155	6,0	335	7	17,5	610
53165	165-230	10,0	460	8	17,5	1200

Sizes 16-22 without retaining ring.



#### Recommendations



DIN 1810BD, page 45 No. 250, page 57





#### No. 771

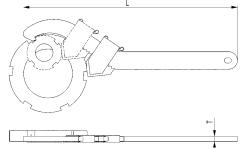
#### Adjustable hook wrench with nose

for grooved nuts to DIN 1804 and bearing nuts to DIN 981. Special steel, hardened and **blued**.

Rounded edges for better handling.

Order no.	Size	L	Т	Weight
51201	20- 42	180	4	100
51219	45- 90	250	6	250
51227	95-165	335	10	710





#### No. 771Md

## Adjustable hook wrench with nose and torque wrench socket

for grooved nuts to DIN 1804 and bearing nuts to DIN 981. Special steel, hardened and **blued**.

Drive: square socket

Order	Size	Drive SW	L	S	Т	T1	Weight
no.		[inch]					[g]
51516	20 - 42	1/2	135	100	4	16,0	165
51532	45 - 90	1/2	192	150	6	16,0	310
557065	95 - 165	1/2	272	200	10	16,0	680
51557	95 - 165	3/4	298	220	10	20,5	910

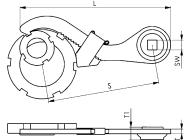
#### Note:

The set value for the torque wrench is dependant on insertion dimension "S".

The operating manual provided with your torque wrench contains the requisite information and

calculation formulae.





### No. 776Md

## Hinged hook wrench with pin and torque wrench socket

For nuts with radial holes to DIN 1816. Special steel, hardened and **blued**. Drive: square socket

TEW!
NEVI

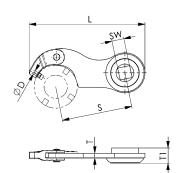
Order	Size	Drive SW	dia. D	L	S	Т	T1	Weight
no.		[inch]						[g]
52753	35-60	1/2	4	120	75	5	16,0	185
52761	60-90	1/2	6	168	100	6	16,0	320
565653	95-165	3/4	6	205	125	7	20,4	605

#### Note:

The set value for the torque wrench is dependant on insertion dimension "S".

The operating manual provided with your torque wrench contains the requisite information and calculation formulae.





## Recommendations



No. 771Md, page 50



No. 902Md, page 58



No. 250Md, page 57



subject to technical alterations.



## Pin wrenches

#### No. 758

## Adjustable pin wrench

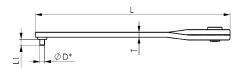
Size 7-40 with riveted pins, from size 11-60 with pins electrically welded. Special steel, **blued**.



Order	А	dia. D*	L1	L	Т	Weight
no.						[g]
40477	7 - 40	1,5	2	115	3	40
40485	7 - 40	2,0	2,5	115	3	40
40493	7 - 40	2,5	3	115	3	40
40618	11 - 60	3	4	160	4	140
40626	11 - 60	4	5	160	4	140
40634	11 - 60	5	6	160	4	140
40758	14 -100	5	6	215	6	300
40766	14 -100	6	7	215	6	300
40774	14 -100	8	8	215	6	300
40899	22 -125	8	8	260	6	500
40907	22 -125	10	10	260	6	500
40915	22 -125	12	12	260	6	500

<sup>\*</sup> Pin diameter = nominal diameter -0.1mm (tolerance class h12).





#### Recommendations







No. 758S, page 52

No. 758CC, page 52

No. 776D, page 49

## No. 758NI

## Adjustable pin wrench stainless steel

with electrically welded pins.

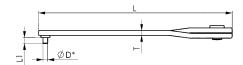






Order	А	dia. D*	L1	L	Т	Weight
no.						[9]
50500	11 - 60	3	4	162	4	115
50526	11 - 60	4	5	162	4	115

<sup>\*</sup> Pin diameter = nominal diameter -0.1 mm (tolerance class h12)



#### Recommendations



No. 758S, page 52





#### No. 758S

## Adjustable pin wrench set

with replaceable, hardened pin in two-component box, black-orange. Keys: Special steel, **zinc-plated**.

Order	А	Pin dia.	Box L x W x H	Weight
no.				[g]
50427	8-100	1.5, 2, 2.5, 3, 4	165 x 87 x 36	335

### **Application:**

Ideal for mechanics, maintenance and service technicians, at the workbench and for do-it-yourselfers.

#### Advantage:

The adjustable face spanner set replaces 5 individual key sizes. The exchangeable pins (2 per size) are clearly stored in 2 separate boxes. The robust 2-component box protects the keys and the pins, and everything is always accessible.



#### Recommendations





No. 764Md, page 54

DIN 3116, page 56

## No. 758CC

#### Adjustable pin wrench, cranked

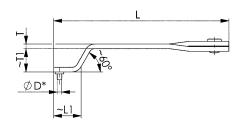
with electrically welded pins. Special steel, hardened and **blued**.

Order	Α	dia. D*	L	L1	Т	T1	Weight
no.							[g]
50914	11-60	3	153	24	4	20	120
50922	11-60	4	153	24	4	20	120
50930	14-90	5	205	31	6	27	310
50948	14-90	6	205	31	6	27	310

<sup>\*</sup> Pin diameter = nominal diameter -0.1mm (tolerance class h12).







#### Recommendations



DIN 3116C, page 56





#### No. 764

#### Hinged pin wrench

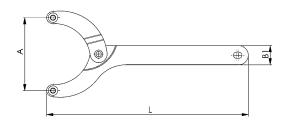
With electrically welded pins. With mounting hole. Special steel, tempered in black oxide finish.

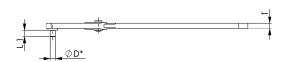
Rounded edges for better handling.



Order	А	dia. D*	B1	L	L1	Т	Weight
no.							[g]
41038	18- 40	3	15	150	4	5	100
41046	18- 40	4	15	150	5	5	100
41053	40- 80	4	21	220	5	6	265
41061	40- 80	5	21	220	6	6	265
41079	40- 80	6	21	220	7	6	265
41087	80-125	6	28	295	7	8	650
41095	80-125	7	28	295	7,5	8	650
41103	80-125	8	28	295	8	8	650
41111	125-200	8	38	405	8	10	1590
41129	125-200	10	38	405	10	10	1590

<sup>\*</sup> Pin diameter = nominal diameter -0.1 mm (tolerance class h12)





#### Recommendations



No. 758S, page 52

### No. 764CC

#### Hinged pin wrench, offset

Replaceable, hardened pins (version AZ). Special steel, hardened and **blued** 

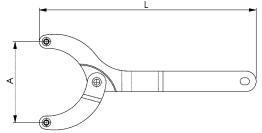


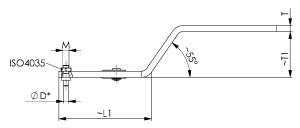
Order	А	dia. D*	Suitable for 764AZ4 ØD*	М	L	L1	Т	T1	Weight
no.			70112122						[g]
51011	18 - 40	-	3 + 4	M4	158	57	5	33	110
51029	40 - 80	-	4+5+6+7+8	M6	215	92	6	45	280
51037	80 - 125	-	4+5+6+7+8	M6	290	130	8	63	680
51052	18 - 40	3	-	M4	158	57	5	33	114
51060	18 - 40	4	-	M4	158	57	5	33	114
51078	40 - 80	4	-	M6	215	92	6	45	290
51086	40 - 80	5	-	M6	215	92	6	45	290
51094	40 - 80	6	-	M6	215	92	6	45	295
51102	80 - 125	6	-	M6	290	130	8	63	695
51110	80 - 125	8	-	M6	290	130	8	63	700

<sup>\*</sup> Pin diameter = nominal diameter -0.1 mm (tolerance class h12)

#### Note:

Ideal accessory for sizes 40 - 80 and 80 - 125: assortment box with loose pins (no. 764ZB-M6)





Recommendations





No. 758CC, page 52

page 55

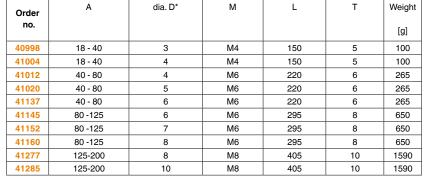
### Pin wrenches



#### No. 764AZ

#### Hinged pin wrench

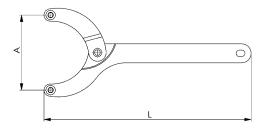
with replaceable, hardened pins (version AZ), fully assembled. With hole for hanging up. Special steel, hardened and **blued**.



<sup>\*</sup> Pin diameter = nominal diameter -0,1 mm (tolerance class h12)

#### Note:

Ideal accessory for sizes 40 - 80 and 80 - 125: assortment box with loose pins (no. 764ZB-M6)





#### Recommendations





No. 764Md, page 54

No. 764ZB-M6, page 55

#### No. 764Md

## Hinged pin wrench with torque wrench socket

Replaceable, hardened pins (version AZ). Special steel, hardened and **blued**. Drive: square socket

Order no.	А	Drive SW	dia. D*	Suitable for 764AZ4 ØD*	М	L	s	Т	T1	Weight [g]
50096	18-40	1/2	-	3+4	M4	120	100	5	16.0	150
50104	40-80	3/4	-	4+5+6+7+8	M6	180	150	6	20,5	440
50112	80-125	3/4	-	4+5+6+7+8	M6	250	220	8	20,5	780
50146	18-40	1/2	4	-	M4	120	100	5	16,0	155
50161	40-80	3/4	5	-	M6	180	150	6	20,5	450
50179	40-80	3/4	6	-	M6	180	150	6	20,5	455
50187	80-125	3/4	6	-	M6	250	220	8	20,5	795
50195	80-125	3/4	8	-	M6	250	220	8	20,5	800

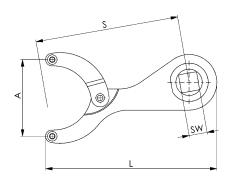
<sup>\*</sup> Pin diameter = nominal diameter -0,1 mm (tolerance class h12)

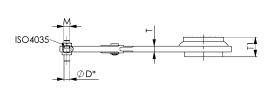
#### Note:

The set value for the torque wrench is dependant on insertion dimension "S". The operating manual provided with your torque wrench contains the requisite information and calculation formulae.

Ideal accessory for sizes 40 - 80 and 80 - 125: assortment box with loose pins (no. 764ZB-M6)









#### No. 764ZB-M6

#### Assortment box with loose pins

For flexible socket wrench no. 764AZ and 764Md 2 pins each per size, incl. nuts in a clearly arranged assortment box.

Loose pin no. 764AZ4: special steel, hardened and blued.

Assortment box: transparent, reclosable

66 A6 A6

Order	Pin dia.	Nut (DIN439)	Usage 764AZ/764Md/764CC	Box L x W x H	Weight
no.					[g]
50666	4-5-6-7-8	10 x M6	40-80 / 80-125	90 x 65 x 20	95

<sup>\*</sup> Pin diameter = nominal diameter -0.1 mm; tolerance class h12.

## Application:

Ideal for maintenance and service technicians, at the workbench and for do-it-yourselfers.





No. 764CC, page 53



No. 764AZ4

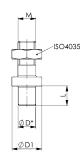
#### Loose pin with nut

for nos. 764AZ, 764CC and 764Md pin wrenches with replaceable pins. Special steel, hardened and **blued**.



Order	dia. D*	dia. D1	L	М	Usage 764AZ/764Md/764CC	Weight
no.						[g]
47795	3	5,5	4,0	M 4	18-40	2
47803	4	7,0	5,0	M 4	18-40	2
50328	4	8,5	4,5	M 6	40-80 / 80-125	3
47787	5	8,5	5,5	M 6	40-80 / 80-125	5
47845	6	10,0	6,5	M 6	40-80 / 80-125	7
47852	7	11,0	7,0	M 6	40-80 / 80-125	8
47860	8	12,0	7,5	M 6	40-80 / 80-125	9
47878	8	12,0	7,5	M 8	125-200	14
47886	10	15,0	9,5	M 8	125-200	19

<sup>\*</sup> Pin diameter = nominal diameter -0.1 mm (tolerance class h12)





## Wrench for 2 hole nuts

#### **DIN 3116**

#### Wrench for 2 hole nuts

Special steel, **zinc-plated**. With electrically welded pins.



Order no.	Form	А	dia. D	L	L1	Т	T1	Weight [g]
50997	Α	30	4	164	5	4	-	85
44685	А	35	5	180	6	5	-	120
44669	С	35	5 *	200	6	5	50	200

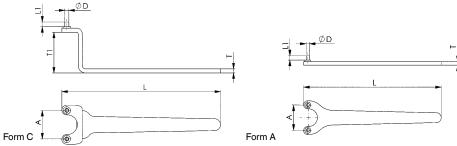
<sup>\*</sup> Size not included in DIN, dimensions similar to DIN

#### **Application:**

Size 35 for flange nut DIN 44716-D of angle grinder DIN 44706 for clamping grinding and cutting-off wheels.

#### Note:

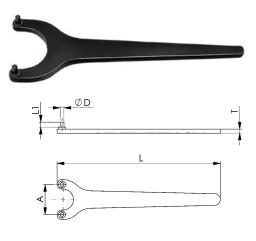
\* Pin diameter = nominal diameter -0.1 mm (tolerance class h12)



#### **DIN 3116A**

#### Wrench for 2 hole nuts

Special steel, **blued**. With electrically welded pins.



Order	Form	Α	dia. D	L	L1	Т	Weight
no.							[g]
44453	Α	13	2,5	90	3	3	27
44461	Α	15	3	90	3,5 *	3	27
44479	Α	20 *	3	122	4	4	50
44628	Α	20	4	122	5	4	50
44636	Α	25	3	137	4	4	65
44487	Α	25 *	4	137	5	4	65
44495	Α	30	4	164	5	4	85
44503	Α	35 *	4	180	5	5	120
44644	Α	35	5	180	6	5	120
44511	Α	40	4	167	5	5	120
44529	Α	45	4	187	5	5	145
44537	Α	50	5	198	6	5	175
44545	Α	60	5	213	6	6	220
44552	Α	75	6	243	7	6	330
44560	Α	90	7	270	7,5	6	410

<sup>\*</sup> Size not included in DIN, dimensions similar to DIN

#### **Application:**

Sizes 13 and 15 for M8 and M10 two-hole nuts according to DIN 547. Size 35 x 5 (order no. 44644) for flange nuts of angle grinders.

#### Note:

ØD Pin diameter = nominal dimension -0.1 mm; tolerance class h12 size 13 and 15 with riveted pins, without recess between the pins.

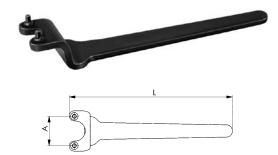
#### On request:

Zinc-plated on request.

#### **DIN 3116C**

#### Wrench for 2 hole nuts

Special steel, **blued**. With electrically welded pins.



Order	Form	А	dia. D	L	L1	Т	T1	Weight
no.								[g]
44651	С	18	3	140	4	4	15	95

#### Application:

This wrench is used for adjusting timing belt tensioners (AUDI, VW).

#### Note:

\* Pin diameter = nominal diameter -0.1 mm (tolerance class h12)





#### No. 250

#### Collet chuck key

For clamp nuts (ER) in accordance with DIN ISO 15488 (previously DIN6499).

Special steel, hardened and zinc-plated. With mounting hole.

Order no.	Size (DIN ISO 15488)	DIN ISO 15488 Nut thread	D	L	Т	Weight [g]
52233	16	M22 x 1,5	32	163	4	125
52241	20	M25 x 1,5	35	183	5	190
52258	25	M32 x 1,5	42	203	6	255
52266	32	M40 x 1,5	50	253	6	359
52274	40	M50 x 1,5	63	285	6	480
52290	50	(M64 x 2,0)	78	350	7	810

#### Note:

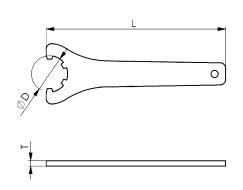
These keys are available as article 250Md with a 1/2"- square socket for use with a torque wrench.

#### On request:

Bulk prices possible.











No. 250K, page 60

#### No. 250Md

#### Key for collet chuck with torque wrench socket

For clamp nuts (ER) in accordance with DIN ISO 15488 (previously DIN6499).

Drive 1/2" square socket with ball-engagement groove. Special steel, hardened and zinc-plated.



Order	Size (DIN ISO 15488)	DIN ISO 15488 Nut thread	D	L	s	sw	Т	T1	Weight
no.						[inch]			[g]
52316	16	M22 x 1,5	32	69	45	1/2	5	16	140
52308	25	M32 x 1,5	42	85	60	1/2	6	16	200
52324	32	M40 x 1,5	50	85	60	1/2	6	16	215
52340	40	M50 x 1,5	63	85	60	1/2	6	16	220

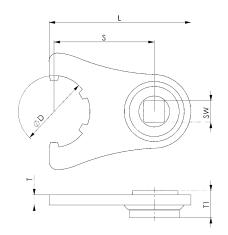
#### Advantage:

Controlled tightening prevents damage to spindle changing tools on a machine.

The set value for the torque wrench is dependant on insertion dimension "S". The operating manual provided with your torque wrench contains the requisite information and calculation formulae.

#### On request:

Other sizes available.



Recommendations



No. 771Md, page 50



#### No. 902Md

## Open ring spanner with torque-wrench fitting

Fits hook end 6540H.
(AMF chain clamping set 6540)
For hexagon clamping nuts.
Drive 1/2" square socket with ball-engagement groove.
Special steel, hardened and zinc-plated.



Order	SW	L	S	SW1	Т	T1	Weight
no.				[inch]			[g]
52514	36	101	60	1/2	7	16	255
52522	46	108	60	1/2	8	16	340

#### Advantage:

Ideally adapted for the controlled actuation of the hook end 6540-12 and 6540-16 of the chain clamping set.

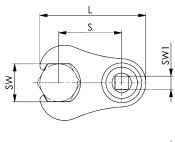
#### Note:

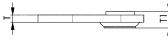
The set value for the torque wrench is dependant on insertion dimension "S".

The operating manual provided with your torque wrench contains the requisite information and calculation formulae.

#### On request:

SW 65 fits clip no. 6540H - size M20/M24 available on request.





SW36 / SW46

#### Recommendations



DIN 894, page 66

## No. 902Md-25

## Open-ended spanner with torque wrench socket

for clamping nuts. Drive 1/2" square socket with ball-engagement groove. Special steel, hardened and zinc-plated.



Order	SW	L	s	SW1	Т	T1	Weight
no.				[inch]			[g]
52506	25	78	45	1/2	6	16	170

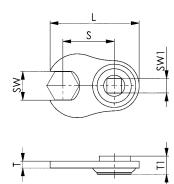
#### Advantage:

Controlled tightening prevents damage to spindle changing tools on a machine.

### Note:

The set value for the torque wrench is dependant on insertion dimension "S".

The operating manual provided with your torque wrench contains the requisite information and calculation formulae.





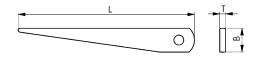
#### **DIN 317**

#### **Drill drift**

to DIN 228. Special steel, hardened and blued.

Order no.	Size	for tapers Morse	for tapers Metric	BxT	L	Weight
110.						[g]
40147	0	0	4+6	12x 3	90	14
40154	1	1+2	-	20x 5	140	70
40162	3	3	-	25x 7	190	150
40170	4	4	-	30x10	225	310
40188	5	5+6	-	35x15	265	650





#### Recommendations





No. 250, page 57 DIN 6368, page 61

#### No. 318

## Drill drift, semi-automatic for morse tapers

Special steel, hardened and **blued**. Grip: powder-coated, red. With finger protection!!

	Order no.	Size	for tapers Morse	Length [mm]	Weight
-	40220	1 - 3	1 - 3	330	370
	40238	4 - 6	4 - 6	380	530

### Advantage:

- One-hand operation
- Pressure on the lever moves a gear rack between two opposing wedges (the other hand holds the tool to prevent it falling).
- Releasing tools using the **semi-automatic drift** helps prevent spindle damage.



#### Recommendations







#### No. 960

#### Socket wrench for coolant tubes HSK-A

(Hollow cone to DIN 69893)

Blade: Special steel, hardened and zinc

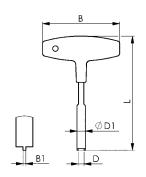
Blade: Special steel, hardened and **zinc-plated**. Grip: impact-resistant plastic (cadmium-free), black.

Order	Size = HSK-A	В	B1	D	D1	L	Weight
no.							[g]
47894	32	80	1,4	6,1	8,5	115	50
47902	40	80	1,9	8,1	10,5	115	60
47910	50	80	1,9	10,1	14,5	115	75
47928	63	100	2,4	12,2	16,5	133	125
47936	80	100	2,4	14,2	18,5	133	135
47944	100	100	2,9	16,2	22,0	133	165

## On request:

On request with advertising or company imprint.





#### Recommendations



DIN 6368, page 61



DIN 894, page 66

#### No. 250K

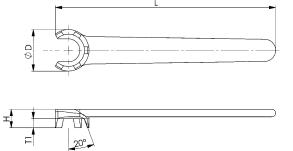
#### Collet chuck key (Mini)

for clamping nuts (ER).

Hardened tempered steel, in black oxide finish.

Order	Size	for nuts-Ø	for nuts	D	Н	L	T1	Weight
no.								[g]
52407	ER 8-M	12	M10 x 0,75	13	7,0	75	3,0	14
52415	ER 11-M	16	M13 x 0,75	17	9,5	95	4,5	30
52423	ER 16-M	22	M19 x 1,0	23	10,0	115	5,0	50
52431	ER 20-M	28	M24 x 1,0	29	10,5	130	5,5	61
52449	ER 25-M	35	M30 x 1,0	35	11,0	143	6,0	78





#### Recommendations



No. 250, page 57



#### **DIN 6368**

## Wrench for milling arbor screws

for tightening milling arbor screws to DIN 6367. Special steel, hardened and **blued**.

Order	Size	for DIN 6367	B1	D1	Н	L	Weight
no.							[g]
44727	13	M 6	6,1	18	16	160	75
44735	16	M 8	8,1	22	20	180	110
44743	22	M10	10,1	28	25	200	200
44750	27	M12	12,1	35	32	225	400
44768	32	M16	16,1	42	36	250	570
44776	40	M20	20,2	52	40	280	800
44784	50	M24	24,2	63	45	315	1100
44792	60	M30	28,2	76	50	355	1750

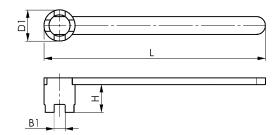
The size given here is the diameter of the mandrel on the milling arbor.



#### Recommendations



DIN 894, page 66 No. 318, page 59



#### **DIN 6367**

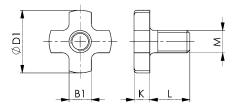
## Milling arbor screws for the mandrel on the milling arbor

for use with the wrench for milling arbor screws to DIN 6368. Tempered to strength class 10.9

Order	Size	М	B1	D1	к	L	Weight
no.							[g]
557104	16	M8	8	20	6	16	17
557105	22	M10	10	28	7	18	35
557107	27	M12	12	35	8	22	60
557111	32	M16	16	42	9	26	110
557112	40	M20	20	52	10	30	190

The size given here is the diameter of the mandrel on the milling arbor.





#### No. 6367

## Milling arbor screws for the mandrel on the milling arbor with hexagon socket

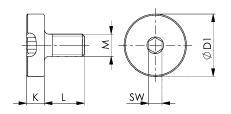
Tempered to strength class 10.9

Order	Size	IVI	וט	K		SW	vveignt
no.							[g]
557113	16	M8	20	7	16	5	23
557114	22	M10	28	8	18	6	50
557115	27	M12	35	9	22	8	85
557116	32	M16	42	10	26	10	145
557117	40	M20	52	11	30	12	250

The size given here is the diameter of the mandrel on the milling arbor.









## **Socket spanners**

#### **DIN 22417A**

#### Triangular socket spanner

Steel. Body and tommy bar **zinc-plated**.

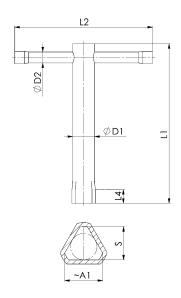


Order	Size	L1 x D1	L2 x D2	L4	A1	S	Weight
no.							[g]
44354	M 4	90x 9	50x 4	4	7,7	6,80	20
44362	M 5	100x12	65x 6	5	9,4	8,30	30
44370	M 6	115x14	80x 6	6	11,4	10,05	60
44388	M 8	125x16	100x 8	8	13,7	12,05	80
44396	M10	140x20	125x 8	10	17,1	15,05	160
44404	M12	160x20	160x10	12	18,9	16,55	240
44412	M16	180x25	200x12	16	23,5	20,55	400

The size refers to the screw diameter.

#### Application:

These spanners are intended for triangular-head screws to DIN 22424 and nuts to DIN 22425. The M12 size is suitable for installing and removing steel and aluminium access-denial posts.



#### Recommendations



## **DIN 905**

#### Screwdriver for square drive bolts

Special steel, body and tommy bar hardened and **blued**. Tommy bar pressed in.



	Order	SW	D1	D2	D3	L1	L2	L3	L4	Weight
	no.									[g]
ĺ	41988	(4)	12,0	6,0	6	60	160	20	9	70
ĺ	41996	5	12,0	6,0	8	60	160	20	11	70
	42002	6	12,0	6,0	10	80	160	22	12	80
	42010	(7)	14,6	6,0	12	80	160	26	15	115
	42028	8	16,0	9,0	14	80	180	26	15	180
	42036	9	16,0	9,0	14	80	180	26	17	180
	42044	10	20,0	11,0	18	100	200	30	18	320
	42051	11	20,0	11,0	18	100	200	30	20	320
	42069	12	24,0	12,0	20	100	250	38	21	450
	42077	13	24,0	12,0	20	100	250	38	22	
	42085	14	28,0	14,6	22	120				

25

28

160

200

200

( ) DIN extended

17

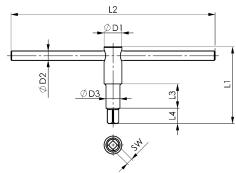
19

22

42093

42101

42119



34,0

36,0

42,0

16,0

16,0

20,0









## **Socket spanners**

#### **DIN 7417**

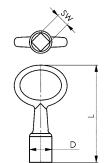
#### Square socket key

Die-cast zinc.



Order no.	sw	D	L	Weight [g]
56002	6	11	55	18
56010	7	13	52	20
56028	8	14	58	24
56044	10	18*	68	40

\* similar to DIN.





#### No. 914Q

#### Square socket spanner with T-grip

Blade: CHROME-VANADIUM, hardened and matt chromium-plated.

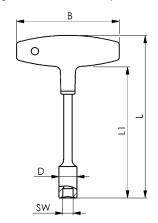
Handle: impact-resistant plastic (cadmium-free).



Order no.	SW	L1	В	D	L	Weight [g]
44115	8	125	100	16	155	140
44123	10	125	100	17	155	150

#### On request:

Other lengths and executions on request. On request with advertising or company imprint.







DIN 317, page 59

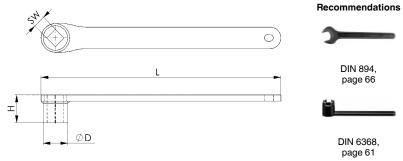
### No. 248

## Square ring spanner

Special steel, hardened and **blued**. Continuous square socket.



Order	SW	D	Н	L	Weight
no.					[g]
40022	8	17	20,0	160	85
40030	10	21	22,5	195	165
40048	12	24	26,5	235	275
40105	13	26	27,5	250	300
40055	14	27	30,5	270	420
40063	17	30	37,0	315	530
40071	19	35	41,0	345	715
40089	22	39	46,0	385	900
40097	24	43	49,0	415	975





## **Socket spanners**

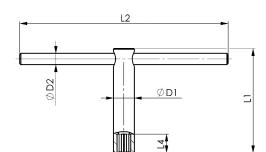
#### **DIN 904**

#### Square socket spanner

Special steel, body and tommy bar hardened and **blued**. Tommy bar pressed in.

	Order	SW	D1	D2	L1	L2	L4	Weight
	no.							[g]
	41665	4	12,0	6,0	60	160	11	85
	41673	5	12,0	6,0	60	160	11	85
	41681	6	12,0	6,0	80	160	12	100
	41699	7	14,6	6,0	80	160	15	130
	41707	8	16,0	9,0	80	180	15	180
	41715	9	18,0	9,0	100	180	18	245
	41723	10	20,0	11,0	100	200	18	340
	41731	12	24,0	12,0	100	250	21	520
	41749	13	24,0	12,0	100	250	22	520
	41756	14	28,0	14,6	120	320	24	875
	41764	17	34,0	16,0	160	400	28	1625
ģ	41772	19	36,0	16,0	200	400	30	2035
	41780	22	42,0	18,0	200	500	34	2900
	41798	24*	45,0	20,0	250	630	36	4270

<sup>\*</sup> Contrary to DIN, shaft is not bored.







No. 248, page 64



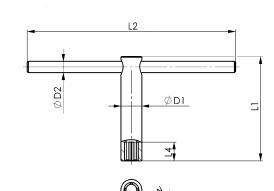
### **DIN 904L**

### Square socket spanner

long version. Special steel, body and tommy bar hardened and  ${\bf blued}.$  Tommy bar pressed in.

Order	sw	D1	D2	L1	L2	L4	Weight
no.							[g]
41848	5	12	6,0	120	160	11	100
41855	6	12	6,0	160	160	12	110
41863	8	16	9,0	160	180	15	210
41871	9	18	9,0	200	200	18	390
41889	10	20	11,0	200	200	18	390
41897	12	24	12,0	200	250	21	600
41905	13	24	12,0	200	250	22	600
41913	14	28	14,6	200	320	24	795
41921	17*	34	16,0	250	400	28	1500
41939	19*	36	16,0	320	400	30	1700

 $<sup>^{\</sup>ast}$  Contrary to DIN, shaft is not bored.



Recommendations



No. 714T-6D, page 66



## **Open-ended spanner**

#### **DIN 894**

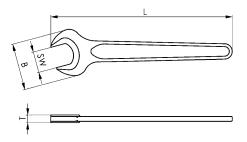
#### Open-ended spanner, single-ended

Special steel forging, jaws machined, angle of jaws  $15^{\circ},\,$  hardened and phosphated.



Order no.	SW	Thread metric	В	L	Т	Packaging unit	Weight [g]
53579	8	5	19	100	4	10	15
53595	10	6	22	105	5	10	22
53611	12	-	26	125	5	10	31
53629	13	8	29	130	5	10	37
53645	17	10*	36	160	6	10	81
53520	18	12	39	160	7	10	89
53652	19	12*	40	175	7	10	98
53660	22	14*	46	195	8	10	139
53678	24	16	50	215	9	10	165
53686	27	18	56	235	10	10	210
53694	30	20	62	260	11	10	290
53702	32	22*	67	275	12	10	333
53710	36	24	74	300	13	10	500

<sup>\*</sup> Size not according to DIN ISO 272.



#### Recommendations



No. 902Md, page 58

No. 714

## Open-ended spanners, double-ended, thin version

CHROME-VANADIUM, hardened and **nickel-plated**. Jaws machined to ISO 691-1.

Order	SW	L	Т	Weight
no.				[g]
51326	3x 3,5	120	1,5	8
51342	4x 4,5	120	1,5	8
51367	5x 5,5	120	1,5	8
51383	6x 6,5	120	1,5	8
51391	7x 8,0	125	2,0	18
51409	9x10,0	125	2,0	21



#### No. 714T-6D

## Open-ended spanners, double-ended, thin version

in plastic tool roll, 6-piece set.

Order	Contents	Weight
no.		[g]
51524	3x3.5, 4x4.5, 5x5.5, 6x6.5, 7x8, 9x10	90





#### The table shows the across-flat (A/F) sizes of metric Withworth and BSP threads:

SW	3	3,2	3,5	4	4,5	5	5,5	6	6,5	7	8	9	10
Metric thread size [mm] (ISO 272)	1,2 1,4	1,6	1,8	2,0	2,3	2,5	3,0	3,5	-	4,0	5,0	-	6,0
Woodscrews [mm] (DIN 571)	-	-	-	-	-	-	-	-	-	4,0	5,0	-	6,0
Sheetscrews [mm] (ISO 1479, DIN 6928)	-	2,2	-	2,9	-	-	3,5 3,9	-	3,5 3,9	4,2	4,8 5,5	-	6,3



## Coupling wrench for fire hydrant couplings

#### **DIN 14822**

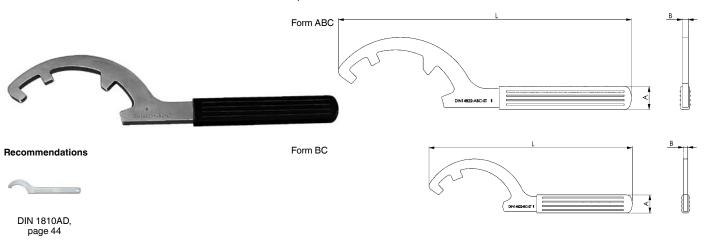
## Coupling wrench for fire hydrant couplings

Case-hardened steel, **zinc-plated**. All sharp edges broken. Grip with cold protection. Stamped DIN 14822-ABC (or BC).

Order no.	Form	Lug spacing	for Storz	L	А	В	Weight [g]
45344	ABC	66-133	52-75-110	400	25	8	685
45336	BC	66-89	52-65-75	280	20	6	290

#### On request:

Special versions to old standard.

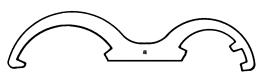


#### No. 14822

## Special-Coupling wrench for fire hydrant couplings

On request, we can supply special versions.





Form ABC



Form BC









Subject to technical alterations.





# THE MANUFACTURE OF SPECIAL HANDTOOLS TO CUSTOMERS' INDIVIDUAL REQUIREMENTS IS AN AMF SPECIALITY.

Special screwdrivers and spanners (tools for screws) can be conceived and designed and made economically from existing tools based on the extensive AMF product offering. They are then modified according to your wishes. A drawing or sketch plus the desired quantity are enough to start.

Project fabrications to your requirements in different forms and versions.

Top quality for a long working life.

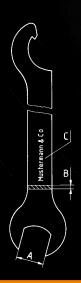
From the specialist for the specialist!

Please formulate your enquiry as precisely as possible.

A response will be sent to you as quickly as possible.

The information we need from you is shown in the following list::

- ) DIN designation or drawing no.
- 2) Quantity.
- 3) Across-flats size and angle of jaws (A).
- Material: special steel, CrV steel or stainless steel.
- 5) Execution of edges: punch-rounded, broken by buffing, edge ground etc.
- 6) Thickness of spanner (B).
- Strength requirements: hardened or unhardened.
- Surface finish: blued, nickel-plated or zinc-plated.
- 9) Marking (C): company name, size, description.
- For hook wrenches: hook form, pin diameter.
- For pin spanners: pin spacing and diameter.
- 12) Delivery date.







## No. 902

## Open-ended spanner, single-ended

stamped from steel sheet. Material, thickness, strength properties and other details to your specification.



<del> </del>	<u>&gt;</u>	5>	* *	Minimum order quantity
3/3,2/3,5/4 4,5/5 5,5/6 7/8 9/10 11/12 13/14 15/16/17	65 75 75 92 100 115 135	11 15 15 18 21 24 30 35	1 - 2 1 - 2 1 - 3 2 - 4 2 - 4 2 - 5 - 5 3 - 6 3 - 6	100
18/19/20 21/22/23 24/25/26 27/28 30/32/34	175 195 215 235 260	42 48 54 58 66	3 - 6 4 - 8 4 - 8 4 - 8 4 - 10	50
36/41	310	84	5 - 10	25
46/50 55	385 375	102 120	5 -10 5 -10	10 10
60 65 70	385 385 390	120 120 140	5 -10	10
75 80 85	410 420 445	150 158 172	5 -10	5
90 95 100	450 465 470	180 190 200	5 -10	5
105 110 115	500 500 510	200 210 225	6 -12	2
120 130 135	530 560 585	235 252 265	6 -12	2
145 150 155	595 620 620	280 280 300	7 -15	2
165 175 180	680 690 690	330 340 355	7 -15	2
185 190 200	700 730 740	360 360 380	7 -15	2

<sup>\*</sup> Optimum thickness range.

## No. 685 Open-ended spanner, single-ended, short form



\* Optimum thickness range.

<del> </del>	<u>&gt;</u>	<u>†</u> 5>	*	Minimum order quantity
8/9	85	22	2 - 4	100
10/11/12	93	26	2 - 4	
13/14/15	98	30	2,5- 5	
16/17	100	37	2,5- 5	
18/19	100	40	2,5- 5	50
20/21/22/23/24	120	47	3 - 6	
25/26/27/28	130/180	55	3 - 6	
30/32	140	66	4 - 8	25
36	160	74	4 - 8	
41	170	84	5 -10	10
46	185	96	5 -10	
50	185	96	5 -10	
55	195	106	5 -10	
60	208	120	5 -10	
65 70 75 80 85 90 95 100	218 245 255 275 275 280 305 310 310	125 135 142 150 170 180 185 200 205	6 -12	5
110 115 120	330 355 360	216 235 235	7 -15	
130 135 145 150	370 385 420 500	250 250 280 315	10 -20	



## No. 658

## Open-ended spanner, double-ended

Across-flat pairings to your specification

SW1 x SW2	L	B1	B2	Т*	Minimum order quantity
3,2 x 4,0	60	8,0	10	1,5 - 2	50
4,0 x 5,0	75	9,5	11	1,5 - 2	
5,0 x 5,5	85	11,0	14	2 - 4	
5,5 x 7,0	100	14,0	18	2 - 4	50
8,0 x 9,0	110	18,0	20	2 - 4	
8,0 x 10,0	125	20,0	23	2,5 - 5	
11 x 13	140	25,5	30	3 - 6	50
13 x 16	160	29,0	34		50
16 x 18	175	34,0	38		25
18 x 21	220	38,0	45	4 - 8	25
21 x 24	225	45,0	50	4 - 8	
24 x 27	250	50,0	58	5 -10	
27 x 30	285	58,0	65	5 -10	25
30 x 34	305	65,0	70	5 -10	
36 x 41	330	74,0	84	6 - 12	






No. 3113

#### **Combination wrench**

Across-flat pairings to your specification

SW1 x SW2	L	T*	Minimum order quantity
3,2 x 4,0 4,0 x 5,0 5,0 x 5,5	90	1,5 - 2 1,5 - 2 2 - 4	50
5,5 x 7,0 7,0 x 8,0 8,0 x10,0	100 110 125	2 - 4 2 - 4 2 - 5	50 50 25
10 x 11 10 x 13 11 x 13	125	2 - 5	25
13 x 16 16 x 18	150	5-7	25

<sup>\*</sup> Optimum thickness range.

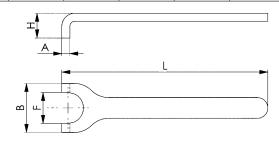


## **DIN 3115**

Spanner for nuts with slotted face, form B

Nuts size	А	В	F	Н	L	Minimum order quantity
M 5	1,8	9,8	5,5	6,0	50	100
M 6	2,3	10,8	6,5	7,5	65	
M 8	2,8	13,8	9,0	9,0	80	
M 10	3,3	17,8	11	11	90	100
M 12	3,8	21,8	13	12	100	
M 14	3,8	23,8	15	12	100	
M 16	3,8	26,8	17	14	125	100
M 18	3,8	29,8	19	14	140	100
M 20	4,8	31,8	21	15	160	50







## ... BY ITEM NO.

Article no.	Page	Article no.	Page	Article no.	Page	Article no.	Page	Article no.	Page
DIN 14822	67	No. 250	57	No. 775NI	48	No. 907S	37	No. 911LG-HM9F	23
DIN 1810A	44	No. 250K	60	No. 775SC	46	No. 907SH	36	No. 911LG-HM9NI	27
DIN 1810AD	44	No. 250Md	57	No. 775SNI	46	No. 908	35	No. 911LG-HZ13D	33
DIN 1810B	45	No. 2936DZ	31	No. 776C	49	No. 908L-HT13C	40	No. 911LG-H100	24
DIN 1810BD	45	No. 2936LDZ	31	No. 776D	49	No. 908-TT9	36	No. 911LG-H100F	24
DIN 22417A	62	No. 318	59	No. 776Md	50	No. 909EG7	28	No. 911LG-WM9	27
DIN 3116	56	No. 6367	61	No. 776SC	47	No. 910	9	No. 911L-HM9C	19
DIN 3116A	56	No. 6911 BM7	21	No. 902Md	58	No. 911BM10D	17	No. 911L-HM9D	20
DIN 3116C	56	No. 714	66	No. 902Md-25	58	No. 911BM7D	17	No. 911L-HZ 9D	33
DIN 317	59	No. 714T-6D	66	No. 906	12	No. 911BZ7	34	No. 911L-TB9D	25
DIN 6367	61	No. 758	51	No. 906F	9	No. 911G-BM10	30	No. 911L-WM9	16
DIN 6368	61	No. 758CC	52	No. 906GE	29	No. 911G-C	30	No. 911TM	18
DIN 6911D	21	No. 758NI	51	No. 906M	9	No. 911G-TM7	30	No. 911TZ	34
DIN 7417	64	No. 758S	52	No. 906Q	12	No. 911-HM9C	19	No. 911-WM9	16
DIN 894	66	No. 764	53	No. 906QE	10	No. 911-HM9D	20	No. 914Q	64
DIN 904	65	No. 764AZ	54	No. 906QE-WM7	11	No. 911HZ 9D	32	No. 918-HT8C	40
DIN 904L	65	No. 764AZ4	55	No. 906QGE	29	No. 911L-BM8D	18	No. 918-HT8F	39
DIN 905	62	No. 764CC	53	No. 906Q-WM7	13	No. 911LG-BM8C	28	No. 929MB-25	41
ISO 2936C	14	No. 764Md	54	No. 906QZ	32	No. 911LG-BM8D	28	No. 929SB-33	41
ISO 2936D	15	No. 764ZB-M6	55	No. 906-WM7	13	No. 911LG-C	22	No. 960	60
ISO 2936LC	14	No. 771	50	No. 906-WM9	13	No. 911LG-D	22	No. 966QGE	29
ISO 2936LD	15	No. 771Md	50	No. 907LE	37	No. 911LG-HK9D	25	•	
No. 14822	67	No. 775C	48	No. 907Q	38	No. 911LG-HM9C	26		
No. 248	64	No. 775D	48	No. 907Q-WT7	38	No. 911LG-HM9D	26		

## ... BY ORDER NO.

Order no.	Page	Order no.	Page	Order no.	Page	Order no.	Page	Order no.	Page
<b>400</b> 22	64	41160	54	42218	12	42754	15	43786	14
40030	64	<b>412</b> 77	54	42234	12	42762	15	43794	14
40048	64	41285	54	42242	12	42770	15	<b>438</b> 02	14
40055	64	<b>416</b> 65	65	42259	12	42788	15, 31	43810	14
40063	64	41673	65	42283	13	42796	15, 31	43836	36
40071	64	41681	65	42291	13	<b>428</b> 95	15, 31	43851	18
40089	64	41699	65	<b>423</b> 41	27	<b>429</b> 03	15	43869	18
40097	64	<b>417</b> 07	65	42358	14	42911	15	43877	18
<b>401</b> 05	64	41715	65	42366	14	42937	15, 31	43893	34
40147	59	41723	65	42374	14	42945	15	<b>439</b> 01	34
40154	59	41731	65	42382	14	42952	15	43919	34
40162	59	41749	65	42390	14	42960	15, 31	<b>440</b> 08	9
40170	59	41756	65	<b>424</b> 08	14	42978	15	44065	16
40188	59	41764	65	42416	14	42986	15	44099	16
<b>402</b> 20	59	41772	65	42424	14	42994	15	<b>441</b> 15	64
40238	59	41780	65	42432	14	<b>430</b> 00	15	44123	64
40477	51	41798	65	42440	14	43018	15, 31	44156	32
40485	51	<b>418</b> 48	65	42457	14	43067	14	44164	33
40493	51	41855	65	42465	14	<b>432</b> 73	31	44180	33
<b>406</b> 18	51	41863	65	42473	14	43299	15, 31	<b>443</b> 54	62
40626	51	41871	65	42481	14	<b>433</b> 07	31	44362	62
40634	51	41889	65	42499	14	43323	31	44370	62
<b>407</b> 58	51	41897	65	<b>425</b> 07	14	43331	31	44388	62
40766	51	<b>419</b> 05	65	42515	14	43356	31	44396	62
40774	51	41913	65	42523	14	43364	31	<b>444</b> 04	62
<b>408</b> 99	51	41921	65	42531	14	43372	31	44412	62
<b>409</b> 07	51	41939	65	42549	14	<b>434</b> 06	31	44453	56
40915	51	41988	62	42556	14	43422	31	44461	56
40998	54	41996	62	42564	14	43448	31	44479	56
<b>410</b> 04	54	<b>420</b> 02	62	42572	14	43471	31	44487	56
41012	54	42010	62	42580	14	<b>435</b> 39	31	44495	56
41020	54	42028	62	<b>426</b> 06	13	43547	31	<b>445</b> 03	56
41038	53	42036	62	42614	15	43562	31	44511	56
41046	53	42044	62	42630	15	43588	31	44529	56
41053	53	42051	62	42648	15, 31	43596	15, 31	44537	56
41061	53	42069	62	42655	15	<b>436</b> 04	31	44545	56
41079	53	42077	62	42663	15	43612	31	44552	56
41087	53	42085	62	42671	15, 31	43638	31	44560	56
41095	53	42093	62	42689	15	<b>437</b> 03	14	<b>446</b> 28	56
41103	53	<b>421</b> 01	62	42697	15	43711	14	44636	56
41111	53	42119	62	<b>427</b> 05	15, 31	43729	14	44644	56
41129	53	42168	12	42713	15, 31	43737	14	44651	56
41137	54	42184	12	42721	15	43745	14	44669	56
41145	54	42192	12	42739	15	43752	14	44685	56
41152	54	<b>422</b> 00	12	42747	15	43760	14	<b>447</b> 27	61



## ... BY ORDER NO.

Order no.	Page								
44735	61	46037	17	47670	29	51383	66	53652	66
44743	61	46052	30	<b>477</b> 87	55	51391	66	53660	66
44750	61	46060	22	47795	55	51409	66	53678	66
44768	61	46078	28	<b>478</b> 03	55	<b>515</b> 16	50	53686	66
44776	61	46086	22	47845	55	51524	66	53694	66
44784	61 61	<b>461</b> 02 46185	30 36	47852	55	51532	50 50	<b>537</b> 02 53710	66
44792 <b>448</b> 00	9	46185 46458	30	47860 47878	55 55	51557 <b>516</b> 49	48	<b>543</b> 87	66
44826	17	46466	30	47886	55	51649	48	<b>544</b> 03	44
44842	34	46474	30	47894	60	51664	48	54429	44
44867	21	46490	30	<b>479</b> 02	60	51672	48	54445	44
44875	9	<b>465</b> 16	30	47910	60	51680	48	<b>545</b> 85	44
44883	32	46524	26	47928	60	<b>517</b> 30	48	54593	44
44891	32	46532	30	47936	60	51748	48	<b>546</b> 01	44
44917	32	46540	35	47944	60	51755	48	54619	44
44933	32	46557	30	<b>482</b> 64	41	51763	48	54627	44
44958	12	46565	35	48280	41	51771	48	54635	44
44966	12	46573	30	<b>489</b> 00	40	<b>518</b> 21	47	54643	44
44974	12	46581	35	48918	39	51839	47	54650	44
44982	12	46599	30	<b>490</b> 07	10	51847	47	54668	44
44990	12	<b>466</b> 07	35	49015	10	51854	47	54676	44
<b>450</b> 05	12	46615	35	49031	10	51862	47	54684	44
45013	12	46623	35	49049	10	51870	47	54692	44
45021	12	46631	35	49056	10	51888	47	<b>547</b> 00	44
45039	12	46649	35	49072	10	51896	47	54718	44
45047	12	46656	35	49098	10	<b>519</b> 04	47	54726	44
45054	12	46664	35	<b>491</b> 14	10	51912	47	54734	44
45062	12	46672	35	49122	10	<b>521</b> 83	48	54742	44
45070	12	46680	35	49148	10	52191	48	54759	44
45096	12	46698	35	49163	10	<b>522</b> 09	48	54767	44
<b>451</b> 12	12 32	<b>467</b> 06 46722	35	49171 <b>492</b> 05	10	52217	48	54775	44
45120 45350	32		38			52225	48	54783	44
<b>152</b> 52 15260	32	46730 46748	37 37	49213 49247	10 10	52233 52241	57 57	54791 <b>548</b> 09	44
45294	32	46755	37	49247	10	52258	57	54817	44
<b>453</b> 10	32	46763	37	49262	10	52266	57	54825	44
45336	67	46771	37	49288	10	52274	57	54841	44
45344	67	46789	20	49577	11	52290	57	54874	45
45369	40	46797	20	<b>497</b> 00	27	<b>523</b> 08	57	54882	45
45377	21	<b>468</b> 05	26	<b>500</b> 96	54	52316	57	54890	45
45385	21	46847	36	<b>501</b> 04	54	52324	57	<b>549</b> 08	4:
45393	21	46854	36	50112	54	52340	57	54916	4
<b>454</b> 01	21	46862	36	50146	54	<b>524</b> 07	60	54924	4
45419	21	46870	36	50161	54	52415	60	54932	4
45427	21	46888	36	50179	54	52423	60	54940	4
45435	21	46896	36	50187	54	52431	60	54957	4
45443	21	<b>469</b> 87	36	50195	54	52449	60	54965	4
15450	21	<b>470</b> 01	23	<b>503</b> 28	55	<b>525</b> 06	58	54973	4
<b>456</b> 41	28	<b>471</b> 00	24	<b>504</b> 27	52	52514	58	54981	4
45666	9	47118	29	<b>505</b> 00	51	52522	58	54999	4
<b>457</b> 57	29	47126	29	50526	51	<b>527</b> 53	50	<b>550</b> 04	4
45765	29	47134	29	<b>506</b> 66	55	52761	50	55012	4
45773	29	47142	29	50914	52	<b>530</b> 58	49	55020	4
45781 45800	29	47175	24	50922	52	53066	49	55038	4
<b>458</b> 23	22	<b>472</b> 09	22	50930	52	53074	49	55046	4
45831 45840	22	47217	22	50948	52	53082	49	55053	4
15849 15856	22 22	47225	22	50997 <b>510</b> 11	56 53	53090 <b>531</b> 08	49	55061	4: 4:
15864	22	47233 47241	22 22	<b>510</b> 11 51029	53	<b>531</b> 08 53116	49 49	55079 <b>551</b> 03	4
5872	22	47241	22	51029	53	53116	49	55103	4
15880	22	47266	22	51057	53	53124	49	55119	4
5898	22	47274	22	51060	53	53140	49	55137	4
<b>59</b> 06	38	47282	22	51078	53	53157	49	55152	4
15914	38	47290	22	51086	53	53165	49	55160	4
15922	38	<b>474</b> 07	37	51094	53	53173	49	55178	4
15930	38	47415	37	<b>511</b> 02	53	53181	49	55186	4
15948	38	47423	37	51110	53	53199	49	<b>552</b> 02	4
15955	38	47431	37	<b>512</b> 01	50	<b>535</b> 20	66	55210	4
45963	38	47449	37	51219	50	53579	66	55236	4
45989	38	47456	37	51227	50	53595	66	55251	4
<b>460</b> 03	18	<b>476</b> 13	29	<b>513</b> 26	66	53611	66	55269	4
46011	28	47621	29	51342	66	53629	66	55277	4
16029	38	47639	29	51367	66	53645	66	55285	4




## ... BY ORDER NO.

Order no.	Page	Order no.	Page	Order no.	Page	Order no.	Page	Order no.	Page
<b>554</b> 00	45	<b>555</b> 046	25	557107	61	56028	64	<b>568</b> 04	46
55418	45	55509	45	557111	61	56044	64	56812	46
55426	45	55517	45	557112	61	<b>565</b> 653	50	56820	46
55434	45	55525	45	557113	61	565654	25	56838	46
55442	45	55533	45	557114	61	<b>566</b> 97	46	<b>894</b> 25	19
55459	45	55541	45	557115	61	<b>567</b> 05	46	89433	19
55467	45	55558	45	557116	61	56713	46		
55475	45	<b>557</b> 065	50	557117	61	56721	46		
55483	45	557104	61	<b>560</b> 02	64	56739	46		
55491	45	557105	61	56010	64	56796	46		

Description	Pag
A	
Adjustable hook wrench with nose	5
Adjustable hook wrench with nose and torque wrench socket	5
Adjustable pin wrench	5
Adjustable pin wrench, cranked	5
Adjustable pin wrench set	5
Adjustable pin wrench stainless steel	5
Assortment box with loose pins	5
B. Company of the second of th	
Ball-ended hexagon key - Key bolder (metric)	28, 3
Ball-ended hexagon key - Key holder (metric)	2
Ball-ended hexagon key - key holder, stainless steel	3
Ball-ended hexagon key - Key wallet	
Ball-ended hexagon key - Workshop stand (mm)	2
Ball-ended hexagon key (metric)	3
Ball-ended hexagon key (metric) with ergonomic 2-component screwdriver grip	2
Ball-ended hexagon key (metric) with ergonomic 2-component T-grip	2
Ball-ended hexagon key (mm), extra long version	2
Ball-ended hexagon key 100° - key holder	2
Ball-ended hexagon screwdriver TURBALL - key holder	2
Ball-ended hexagon screwdriver with holding ball - key holder	2
Ball-ended SCHRAUB-boy	2
Ball-ended TORX hexagon key	4
Biketool	•
Biketool Color	
C	
Collet chuck key	5
Collet chuck key (Mini)	6
COLOR ball-ended hexagon key - key holder	2
COLOR ball-ended hexagon key 100° - key holder	2
COLOR ball-ended TORX key - key holder	3
Coupling wrench for fire hydrant couplings D	6
Double hexagon key (metric) with ergonomic 2-component T-grip	2
Drill drift	5
Drill drift, semi-automatic for morse tapers	5
н	
Hexagon key (metric) with ergonomic 2-component T-grip	1
Hexagon key (metric) with pilot	2
Hexagon keys (inch)	3
Hexagon keys (inch), long version	3
Hexagon keys (inch) with T-grip	3
Hexagon keys (metric)	14, 1
Hexagon keys (metric) with screwdriver handle	1
Hexagon keys (metric) with T-grip	1
Hexagon keys (mm), extra long version	14, 1
Hinged hook wrench with nose, assembly version	4
Hinged hook wrench with nose, assembly version, stainless steel	4
Hinged hook wrench with nose, industrial version	4
Hinged hook wrench with nose, industrial version, stainless steel	4
Hinged hook wrench with pin and torque wrench socket	5
Hinged hook wrench with pin, assembly version	4
Hinged hook wrench with pin, industrial version	4
Hinged pin wrench	53, 5
Hinged pin wrench, offset	5

Description	Page
Hinged pin wrench with torque wrench socket	54
Hook wrench with nose	44
Hook wrench with pin	45
K	_
Key box (inch)	34
Key box (metric)	17, 18, 21
Key for collet chuck with torque wrench socket	57
Key holder, ball-ended (inch)	33
Key holder (inch)	32, 33
Key holder (metric)	19, 20
Key wallet (metric)	18
Key wallets (inch)	34
L	
Loose pin with nut	55
M	
Milling arbor screws for the mandrel on the milling arbor	61
Milling arbor screws for the mandrel on the milling arbor with hexagon socket	61
Mini-Bit-Set made of high quality tool steel	41
0	
Open ring spanner with torque-wrench fitting	58
Open-ended spanner, single-ended	66
Open-ended spanner with torque wrench socket	58
Open-ended spanners, double-ended, thin version	66
Р	
Precision-Bit Set made of high quality tool steel	41
S	_
SCHRAUB-boy (metric)	9
Screwdriver for square drive bolts	62
Socket wrench for coolant tubes HSK-A	60
Special-Coupling wrench for fire hydrant couplings	67
Square ring spanner	64
Square socket key	64
Square socket spanner	65
Square socket spanner with T-grip	64
TODY	
TORX angled key	35
TORX key holder	40
TORX key wallet	36
TORX key with ergonomic 2-component screwdriver grip	37
TORX key with small grip	37
TORX key with T-grip	38
TORX keys with flag-type grip	36
TORX workshop stand	38
Triangular socket spanner  W	62
Workshop stand (metric)	11, 13, 16
Wrench for milling arbor screws	61
Wrench for 2 hole nuts	56
	50







## Terms of Sale, Delivery and Payment

These Terms of Payment apply for companies, legal entities governed by public law and public law special funds. Our goods and services are supplied exclusively on the basis of the following conditions. Any deviating purchasing conditions of the customer not expressly recognised by us will not become part of the contract through acceptance of the order. By placing the order and accepting the goods we deliver, the customer confirms its consent to our terms and conditions.

#### 1. Offer and contractual conclusion

All our offers are always subject to change without notice unless otherwise explicitly agreed. Our delivery contracts are based on the latest version of our catalogue. Dimension and weight values, as well as illustrations, drawings and data, are non-binding and can be changed by us at any time. Therefore, deviations cannot be ruled out and do not justify any compensation claims against us.

Orders are considered accepted only when confirmed by us in writing. If, for organisational reasons, the customer does not receive a separate confirmation upon the delivery of goods, the invoice shall also be deemed the order confirmation.

#### 2 Prices

The prices are in EURO, ex-works, excluding VAT, packing, freight, postage and insurance. Unless otherwise agreed, our list prices valid on the day of delivery shall apply. For orders below 50 EUR goods net, we must make a minimum quantity surcharge of a 10 EURO for cost reasons.

#### 3. Tool costs

Unless any other agreements have been reached, the tools fabricated for the purpose of executing the order shall remain our property in all cases, even if we have invoiced a tool cost component separately.

#### 4. Payment

Unless otherwise stated on the invoice, the purchase price falls due for net payment within 30 days of the invoice date (without deduction of discount). Invoice amounts of below 50 EURO are due for payment immediately.

In case of payment default, we shall be entitled to charge default interest. The amount corresponds to our interest rate for current account credits at our main bank; the minimum however being 8 percentage points above the relevant base interest rate applied by the European Central Bank. Moreover, in case of default following written notice to the customer, we shall be entitled to cease to fulfil our obligations until payments are received.

#### No set-off

The customer can set-off only with legally confirmed or undisputed counterclaims.

#### 6. Right of withdrawal in case of delayed acceptance or payment and insolvency

If the customer fails to accept the goods in due time, we shall be entitled to set a reasonable period of grace, after which we can dispose of the goods elsewhere and supply the customer on a reasonably longer term. Our rights to withdraw from the contract under the provisions of Section 326 BGB and demand damages for non-performance shall not be affected. If the customer fails to pay for the goods once payment is due, we shall be entitled, at the end of a reasonable period of grace we have set, to withdraw from the contract and demand the return of any goods already supplied. Section 323 BGB remains unaffected in all other cases.

If the customer applies for the opening of insolvency proceedings, we shall be entitled, prior to the ordering of security measures by the insolvency court, to withdraw from the contract and demand the immediate return of the goods.

#### 7. Customer-specific fabrications/project fabrications (custom fabrications)

Customer-specific fabrications require binding information on design, quantity etc. in written form at the time of ordering. For manufacturing reasons, we reserve the right to supply up to 10% above or below the order quantity. Technical modifications or cancellations are subject to any costs incurred. The return of customer-specific fabrications is impossible.

#### 8. Delivery and packaging, transfer of risk

The delivery date is non-binding; although stated to the best of our knowledge. It is subject to us receiving correct, defect-free and complete deliveries. The stated delivery dates relate to completion in the factory, starting on the day the order is accepted by us. Delivery is EXW (ex-works) in accordance with Incoterms 2010. Therefore, the costs are borne by the customer. The risk is transferred to the customer when the goods are passed to the person, company or facility nominated to execute the shipment. This applies also for partial deliveries, or if we have assumed responsibility for delivery and installation. The risk shall be transferred to the customer even in the case of delayed acceptance.

In the absence of specific shipping instructions, we shall proceed as we deem fit and without any obligation to the cheapest or most expedient method. The customer agrees that the order can also be delivered in parts, insofar as this is reasonable for the customer. We shall charge a 5 EURO processing free for shipping to third parties that we supply on behalf of the customer.

The packaging complies with the packaging ordinance. Disposable packaging shall be charged at cost price. The packaging cannot be taken back.

#### 9. Performance impediment and/or impossibility

If we are hindered in the fulfilment of our obligation due to the onset of unforeseeable circumstances, which we are unable to avoid despite reasonable effort in relation to the nature of the circumstances (e.g. operational interruption, delay in the delivery of important raw materials, defects in the delivery), the delivery time shall be extended by a reasonable period, insofar as the supply of goods or services is not rendered unreasonably difficult or impossible.

If we have to accept that these circumstances are not only temporary, we shall be entitled to withdraw from the contract either in whole or in part.

If the supply of goods or services becomes impossible, the customer shall not be obliged to furnish its own contractual service. Section 275 BGB applies mutatis mutandis. If, however, the customer is solely or predominantly responsible for the

circumstances that led to impossibility, it shall remain under an obligation to render the return service. The same applies if this circumstance occurs at a time when the customer is behind schedule with acceptance.

#### 10. Samples/returns

Samples shall be provided only against payment. If samples or models are provided, a credit note shall be issued with the subsequent order if the order value is 125 EURO net or more. Goods can be returned only by agreement, although custom fabrications are excluded from such return.

In the case of returns for which we are not responsible (e.g. incorrect order), we shall charge a processing fee of 10%, the minimum value, however, being 7.50 EURO.

#### 11 Retention of title

The goods shall remain our property unless full payment of all claims and/or until the cheques provided for this purpose are honoured. The itemisation of claims in an ongoing invoice, as well as balancing the account and the recognition thereof does not affect the retention of title. The customer is entitled to sell on the retained goods during the ordinary course of business. However, the customer is not permitted to pledge the goods or transfer them by way of security. It shall assign its claim ensuing from the selling on of the retained goods to us in advance. The customer shall be entitled to collect the claim to the extent that it has fulfilled its obligations towards us. At our request, the customer shall be obliged to state third-party debtors and we shall be entitled to report this and the assignment.

#### 12. Property rights

We reserve property rights and copyrights to all contractual documents such as drafts, drawings, calculations and cost estimates. Such documents must not be reproduced or disclosed to third parties without our consent. Any rights to patents, utility models etc. reside solely with us, insofar as such patents have not yet been filed. Our products are allowed to be replicated only with our written consent.

If objects are fabricated according to drawings or samples, the customer shall warrant that any third party property rights are not infringed by manufacture or delivery. If a third party forbids manufacture and delivery on account of property rights, we shall be entitled to stop manufacture and delivery immediately. The customer shall be obliged to reimburse us with all costs incurred and indemnify us from third party compensation claims. Compensation claims by the customer are impossible.

#### 13. Warranty

If the customer agrees with us a particular quality of the goods, we shall base this agreement on our technical delivery specifications. If we have to deliver according to customer drawings, specifications, samples etc., the customer shall assume the risk for suitability for the intended purpose. If, after the contract is concluded, the scope of goods or services is changed at the customer's request and this impairs the quality or suitability of the goods, claims for defects on the part of the customer shall be ruled out, insofar as such impairments are caused by the customer's requests for change. The time at which the risk is transferred is decisive for the contractual state of the goods. Wear and tear of wearing parts caused by ordinary use does not constitute a defect. Claims for defects are ruled out in the following cases in particular: Unsuitable or improper use, incorrect installation and/or commissioning by the customer or third party, normal wear and tear, incorrect or negligent handling - in particular excessive use -, unsuitable equipment, replacement materials, chemical, electrochemical or electrical influences, unless such defects are caused by ourselves.

If the goods contain a defects, we shall provide, following a reasonable period of grace set by the customer, either a replacement or a repair as we deem fit. If such subsequent performance fails, the customer shall be entitled to either reduce the purchase price or withdraw from the contract. Any further warranty claims are ruled out. In case of negligible deviations from the agreed quality, no claims for defects shall be recognised.

The discovery of defects must be communicated to us immediately in writing. In the case of recognisable defects, however, within 10 days of acceptance, in the case of non-recognisable defects immediately after they become evident. The warranty is 12 months, starting with delivery of the goods ex-works.

#### 14. Liability

With the exception of harm to life, body or health on account of a breach of duty by ourselves, our liability shall be limited to intent or gross negligence.

#### 15. Place of fulfilment, place or jurisdiction and governing law

The place of fulfilment for all obligations ensuing from this contractual relationship is D-70734 Fellbach.

The place of jurisdiction for all legal disputes ensuing from the contractual relationship is the court responsible for the headquarters of Andreas Maier GmbH & Co. KG.

All disputes ensuing from the contract or regarding the validity thereof shall be finally decided by a court of arbitration in accordance with the Court of Arbitration Ordinance of the German Committee for Arbitration Court Procedures or the Conciliation and Arbitration Arrangement of the International Chamber of Commerce, recourse to ordinary courts of law being excluded. The legal dunning process, however, remains permissible.

German law shall govern (BGB and HGB). The applicability of the UN Convention on Contracts for the International Sale of Goods (CISG) is ruled out.

#### 16. Severability clause

If individual provisions become legally invalid, the remaining provisions shall not be affected. The legally invalid provision shall be replaced by regulations that most closely reflect the economic purpose of the contract with reasonable consideration for the mutual interests. The publication of these Terms of Sale, Delivery and Payment renders all previous versions invalid. This does not apply for any contracts concluded prior to announcement.

## HAND TOOLS CATALOGUE 2022

Request additional catalogues from www.amf.de







ZERO-POINT-SYSTEMS

HYDRAULIC CLAMPING SYSTEMS

VACUUM CLAMPING SYSTEMS







MAGNETIC CLAMPING SYSTEMS

WIRELESS SENSORING SYSTEMS

TOGGLE CLAMPS







SINGLE AND MULTIPLE CLAMPING SYSTEMS

STANDARD CLAMPING SYSTEMS

MARKING AND CLEANING TOOLS



#### ANDREAS MAIER GmbH & Co. KG

Waiblinger Straße 116 · D-70734 Fellbach

Phone: +49 711 5766-0 Fax: +49 711 575725 E-mail: amf@amf.de Web: www.amf.de

Order no. 189282 · € 2,40